FY 2024 General Fund Analysis and Treasurer's Monthly Reports November 18, 2024



For the Month Ending October 31, 2024

Prepared by: Karen Ervin Treasurer/CFO

SECTION I

Five Year Forecast (November 30, 2024) General Fund Variance Analysis: Cash, Revenue, & Expenditure



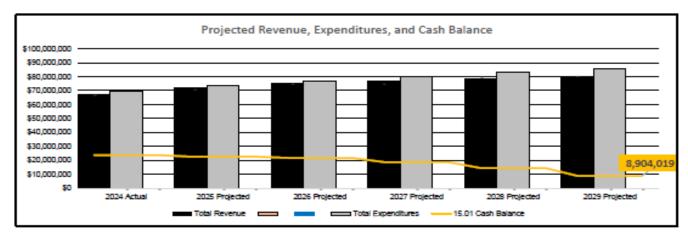
Five-Year Forecast (FY 2025 - FY 2029)

LEBANON CITY SCHOOL DISTRICT – WARREN COUNTY

November, 2024

Forecast Summary

Lebanon City School District



Note: Cash balance (Line 7.020) plus any existing levy modeled as renewed or new during the forecast.

inancial Forecast	Fiscal Year	Fiscal Year	Fiscal Year	Fiscal Year	Fiscal Year
	2025	2026	2027	2028	2029
Beginning Balance (Line 7.010) Plus	23,839,590	22.744.202	21,817,682	18,785,567	14,510,651
Renewal/New Levies Modeled					
+ Revenue	72,109,083	75,539,192	76,827,196	78,707,214	80,350,926
+ Proposed Renew/Replacement Levies	-	-	-	-	-
+ Proposed New Levies	-	-	-	-	-
- Expenditures	(73,204,471)	(76,465,712)	(79,859,311)	(82,982,130)	(85,957,55)
= Revenue Surplus or Deficit	(1,095,388)	(926,520)	(3,032,115)	(4,274,915)	(5,606,63)
Line 7.020 Ending Balance with renewal/new levies	22,744,202	21,817,682	18,785,567	14,510,651	8,904,01

Analysis Without Renewal Levies Included:

Revenue Surplus or Deficit w/o Levies	(1,095,388)	(926,520)	(3,032,115)	(4,274,915)	(5,606,632)
Ending Balance w/o Levies	22,744,202	21,817,682	18,785,567	14,510,651	8,904,019

In FY 2025 a revenue shortfall is expected. This means that expenditures are expected to be greater than revenue by \$1,095,388 in FY 2025. By the last year of the forecast, FY 2029, the district is expected to have a revenue shortfall where expenditures are projected to be greater than revenue by \$5,606,632. The district would need to cut its FY 2029 projected expenses by 6.52% in order to balance its budget without additional revenue.

The district's cash balance is positive at year-end in FY 2025 and is projected to worsen by FY 2029. A worsening cash balance can erode the district's financial stability over time.

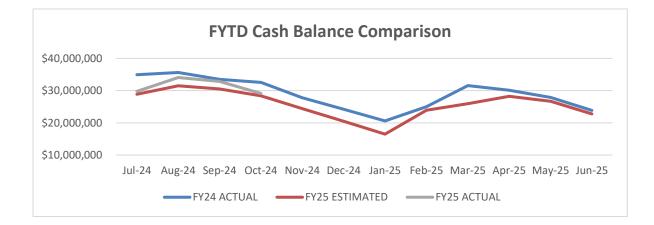
Ohio adopted the Fair School Funding Plan (FSFP) in FY 2022. The plan was continued with increasing phase-in of the formula results. In FY 2024 the per pupil base cost caclulations were updated from FY 2018 cost data to FY 2022. For Lebanon City School District the calculated Base Cost total is \$40,421,281 in FY 2024. The state's share of the calculated Base Cost total is \$7,832,143 or \$1,650 per pupil.

COMPARISON OF CASH BALANCES October 31, 2024

Actual Cash Balance		\$29,121,757
Estimated Cash Balance		\$28,399,683
Variance From Estimate	OVER	\$722,074
Percent Variance From Estimate	OVER	2.54%
Previous Year Cash Balance		\$32,548,633
Current Encumbrances		\$5,957,731
Current Unencumbered Cash Balance		\$23,164,026
Current Days of Operating Cash (based on Uner	ncumbered Cash Balance)	115.50
Estimated Fiscal Year End Days of Operating Ca	ash	113.40
Minimum General Fund Cash Balance Threshold	d per Fiscal Policy	36.50
Future Goal for General Fund Cash Balance per	Fiscal Policy	120.00

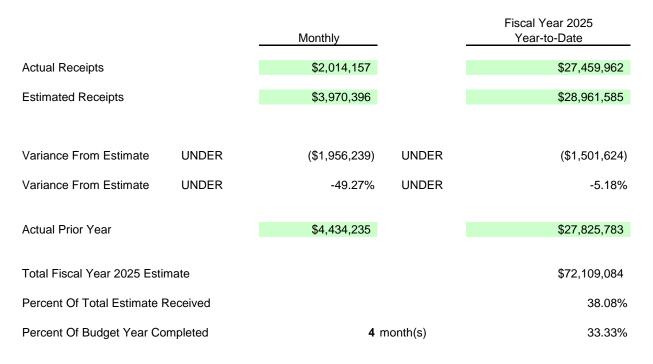
DESCRIPTION: General Fund cash balance as projected on 5-year financial forecast. Actual cash balance to determine number of days of operating cash.

COMMENTS: Cash balance is trending in line with the forecast.



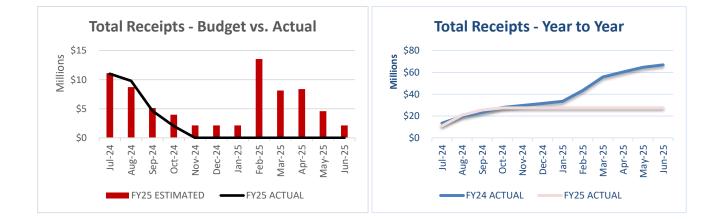
COMPARISON OF TOTAL RECEIPTS

October 31, 2024



DESCRIPTION: This category consists of all General Fund revenues contained within this report.

COMMENTS: Total receipts are trending lower than the forecast primarily due to a the State Homestead/Rollback property tax payment that occurred in November instead of October, like last year.

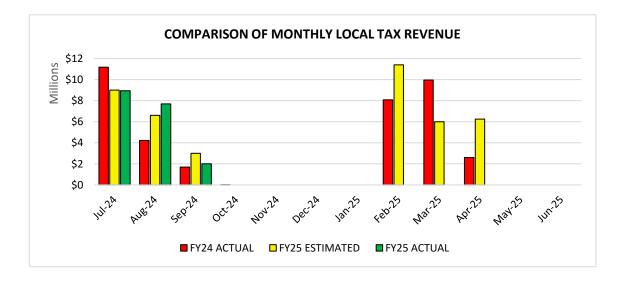


COMPARISON OF LOCAL TAXES October 31, 2024

		Monthly			Fiscal Year 2025 Year-to-Date
Actual Tax Receipts			\$0		\$18,628,764
Estimated Tax Receipts			\$0		\$18,600,000
Variance From Estimate	OVER		\$0	OVER	\$28,764
Variance From Estimate	OVER	#DIV/0!		OVER	0.15%
		¢0	770		¢17,007,040
Actual Prior Year		\$ 3,	776		\$17,097,646
Total Fiscal Year 2025 Estir	nate				\$42,249,431
Percent Of Total Estimate F	Received				44.09%
Percent Of Budget Year Co	mpleted		4 m	onth(s)	33.33%

DESCRIPTION: This category consists of real and personal property taxes. Real property taxes are received in September and April with advances being available the two months prior to settlement. Personal Property taxes are received in October and June.

COMMENTS: Total receipts are trending in line with the forecast.

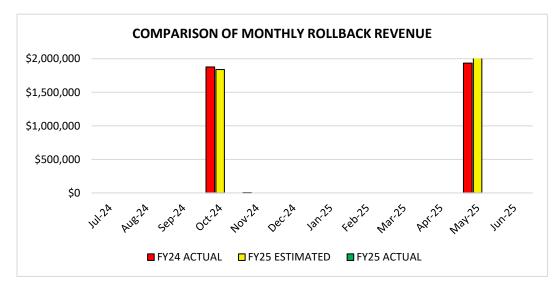


COMPARISON OF STATE ROLLBACK October 31, 2024

		Monthly		Fiscal Year 2025 Year-to-Date
Actual State Receipts		\$0		\$0
Estimated State Receipts		\$1,840,000		\$1,840,000
Variance From Estimate	UNDER	(\$1,840,000)	UNDER	(\$1,840,000)
Variance From Estimate	UNDER	-100.00%	UNDER	-100.00%
Actual Prior Year		\$1,878,124		\$1,878,124
Tatal Final Vara 0005 Fatimate				#4 004 000
Total Fiscal Year 2025 Estimate				\$4,294,893
Percent Of Total Estimate Received	l			0.00%
Percent Of Budget Year Completed		4	month(s)	33.33%

DESCRIPTION: This category consists of homestead/rollback and \$10,000 exemptions received once for the \$10,000 exemption. Rollback is paid by the State of Ohio around November and May.

COMMENTS: Total receipts are trending lower than the forecast. The State payment was received a month late (in November instead of October).

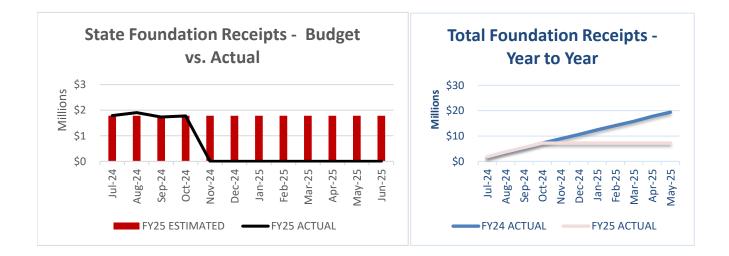


COMPARISON OF STATE FOUNDATION October 31, 2024

		Monthly		Fiscal Year 2025 Year-to-Date
Actual State Receipts		\$1,778,214		\$7,199,394
Estimated State Receipts		\$1,779,827		\$7,119,308
Variance From Estimate	UNDER	(\$1,613)	OVER	\$80,086
Variance From Estimate	UNDER	-0.09%	OVER	1.12%
Actual Drive Veer		¢4 040 400		¢7 400 400
Actual Prior Year		\$1,949,406		\$7,180,409
Total Fiscal Year 2025 Estimate				\$21,357,928
Percent Of Total Estimate Rece	ved			33.71%
Percent Of Budget Year Comple	ted	4	month(s)	33.33%

DESCRIPTION: This category consists of unrestricted and restricted state aid.

COMMENTS: Total receipts are trending in line with the forecast.

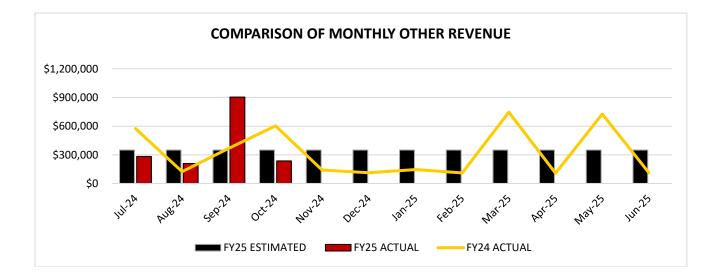


COMPARISON OF OTHER REVENUES October 31, 2024

		Monthly		Fiscal Year 2025 Year-to-Date
Actual Other Receipts		\$235,943		\$1,631,804
Estimated Other Receipts		\$350,569		\$1,402,277
Variance From Estimate	UNDER	(\$114,626)	OVER	\$229,527
Variance From Estimate	UNDER	-32.70%	OVER	16.37%
Actual Driver Veer		¢600.007		¢1 cc0 c04
Actual Prior Year		\$602,927		\$1,669,604
Total Fiscal Year 2025 Estimate				\$4,206,832
Percent Of Total Estimate Receiv	ved			38.79%
Percent Of Budget Year Completed		4 month(s)		33.33%

DESCRIPTION: This category consists of advances-in, transfers-in, notes received, other state sources, tuition, rent, sale of assets, and other miscellaneous revenues.

COMMENTS: Total receipts are trending more than the forecast. The majority of this increase was due to a catch-up payment for TIF revenue.

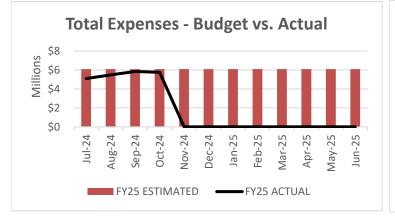


COMPARISON OF TOTAL EXPENDITURES October 31, 2024

		Monthly		Fiscal Year 2025 Year-to-Date
Actual Expenditures		\$5,751,778		\$22,177,794
Estimated Expenditures		\$6,100,373		\$24,401,492
Variance From Estimate	UNDER	(\$348,595)	UNDER	(\$2,223,698)
Variance From Estimate	UNDER	-5.71%	UNDER	-9.11%
Actual Prior Year		\$5,374,523		\$21,497,589
Total Fiscal Year 2025 Estima	te			\$73,204,471
Percent Of Total Estimate Spe	ent			30.30%
Percent Of Budget Year Comp	pleted	4	month(s)	33.33%

DESCRIPTION: This category consists of all expenditures contained within this report.

COMMENTS: FYTD expenditures are trending less than the forecast. We modified the five-year forecast to reflect decreased costs for the insurance renewal that will occur in December.



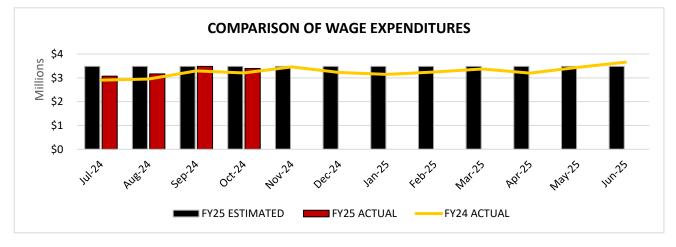


COMPARISON OF WAGE EXPENDITURES October 31, 2024

		Monthly		Fiscal Year 2025 Year-to-Date	
Actual Wage Expenditures		\$3,392,205		\$13,117,271	
Estimated Wage Expenditures		\$3,479,143		\$13,916,572	
Variance From Estimate	UNDER	(\$86,938)	UNDER	(\$799,301)	
Variance From Estimate	UNDER	-2.50%	UNDER	-5.74%	
Actual Prior Year		\$3,205,585		\$12,349,547	
Total Fiscal Year 2025 Estimate				\$41,749,710	
Percent Of Total Estimate Spent				31.42%	
Percent Of Budget Year Complet	ed	4 n	nonth(s)	33.33%	
Percent of Wage Expenditures to	47.77%				
Percent of Wage Expenditures to	59.15%				
Total Percent of Wages & Fringe	Total Percent of Wages & Fringes to Expenditures				

DESCRIPTION: This category consists of regular wages, substitute wages, and supplementals, etc.

COMMENTS: FYTD expenditures are trending less than the forecast. In reviewing the five-year forecast, we believe the projection reflects current cash flows, so we will continue to monitor this trend to determine potential changes for the May update.

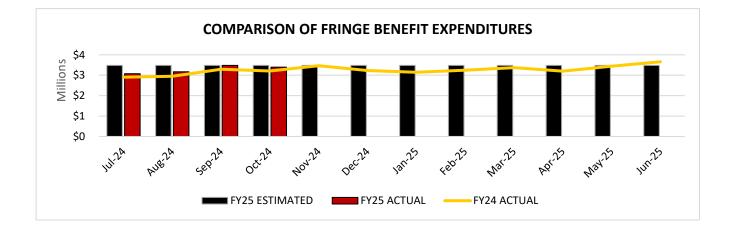


COMPARISON OF FRINGE BENEFIT EXPENDITURES October 31, 2024

	-	Monthly		Fiscal Year 2025 Year-to-Date
Actual Fringe Benefit Expenditures	;	\$1,310,860		\$5,337,320
Estimated Fringe Benefit Expenditures		\$1,365,096		\$5,460,384
Variance From Estimate	UNDER	(\$54,236)	UNDER	(\$123,064)
Variance From Estimate	UNDER	-3.97%	UNDER	-2.25%
Actual Prior Year		\$1,264,870		\$5,259,420
Total Fiscal Year 2025 Estimate				\$16,381,146
Percent Of Total Estimate Spent				32.58%
Percent Of Budget Year Complete	d	4	33.33%	
Percent of Fringe Benefits to Reve				19.44%
Total Percent of Wages & Fringes	to Revenues			67.21%
Percent of Fringe Benefits to Total Expenditures				24.07%
Total Percent of Wages & Fringes	to Expenditure	S		83.21%

DESCRIPTION: This category consists of employee insurance programs, retirement, Medicare, etc.

COMMENTS: FYTD expenditures are trending in line with the forecast.

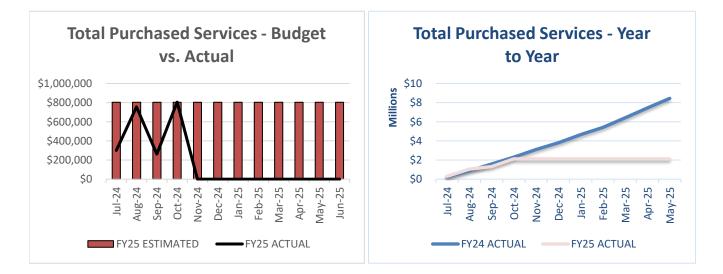


COMPARISON OF PURCHASED SERVICE EXPENDITURES October 31, 2024

		Monthly		Fiscal Year 2025 Year-to-Date
Actual Service Expenditures		\$805,377		\$2,121,006
Estimated Service Expenditures		\$804,238		\$3,216,952
Variance From Estimate	OVER	\$1,139	UNDER	(\$1,095,946)
Variance From Estimate	OVER	0.14%	UNDER	-34.07%
Actual Prior Year		\$719,742		\$2,298,966
				••••••
Total Fiscal Year 2025 Estimate				\$9,650,851
Percent Of Total Estimate Spent				21.98%
Percent Of Budget Year Completed	I	4	month(s)	33.33%

DESCRIPTION: This category consists of contract services, utilities, lease purchase costs, repairs, etc.

COMMENTS: FYTD expenditures are trending less than the forecast. We will continue to monitor these expenses though we anticipate that this is a timing issue with need for services. We will update the May forecast if needed.



COMPARISON OF SUPPLIES & MATERIAL EXPENDITURES October 31, 2024

		Monthly		Fiscal Year 2025 Year-to-Date
Actual Material Expenditures		\$224,241		\$1,151,619
Estimated Material Expenditures		\$265,570		\$1,062,280
Variance From Estimate	UNDER	(\$41,329)	OVER	\$89,339
Variance From Estimate	UNDER	-15.56%	OVER	8.41%
Actual Prior Year		\$175,822		\$1,057,994
Total Fiscal Year 2025 Estimate				\$3,186,844
Percent Of Total Estimate Spent				36.14%
Percent Of Budget Year Completed		4 1	month(s)	33.33%

DESCRIPTION: This category consists of office supplies and instructional supplies.

COMMENTS: FYTD expenditures are trending higher than the forecast. We will continue to monitor this, as we believe this is a timing issue. We will adjust the May update to the five year forecast as needed.

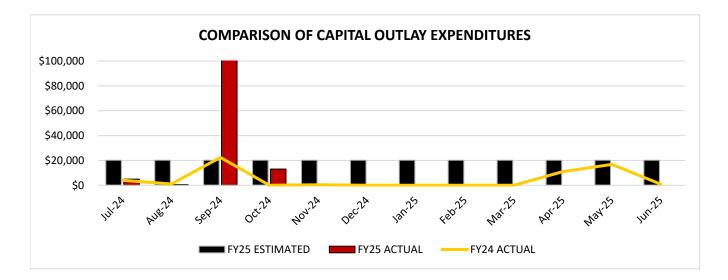


COMPARISON OF EQUIPMENT & CAPITAL EXPENDITURES October 31, 2024

		Monthly		Fiscal Year 2025 Year-to-Date
Actual Equipment Expenditures		\$12,998		\$147,092
Estimated Equipment Expenditures		\$20,053		\$80,212
Variance From Estimate	UNDER	(\$7,055)	OVER	\$66,880
Variance From Estimate	UNDER	-35.18%	OVER	83.38%
		1 0		
Actual Prior Year		\$0		\$27,477
Total Fiscal Year 2025 Estimate				\$240,640
Percent Of Total Estimate Spent				61.13%
Percent Of Budget Year Completed		4	month(s)	33.33%

DESCRIPTION: This category consists of new and replacement equipment, and capital outlay.

COMMENTS: FYTD expenditures are trending higher than the forecast. Capital expenditures are dependent upon need, so costs tend to be inconsistent throughout the year.

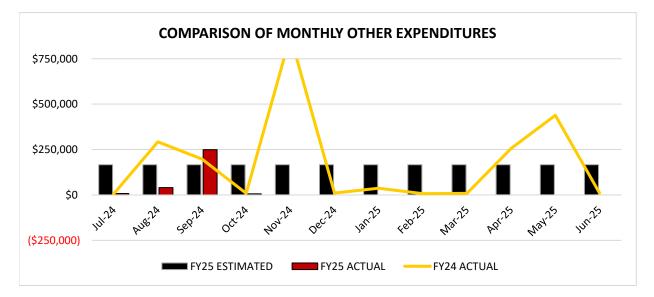


COMPARISON OF ALL OTHER EXPENDITURES October 31, 2024

		Monthly		Fiscal Year 2025 Year-to-Date
Actual Other Expenditures		\$6,097		\$303,485
Estimated Other Expenditures		\$166,273		\$665,092
Variance From Estimate	UNDER	(\$160,176)	UNDER	(\$361,607)
Variance From Estimate	UNDER	-96.33%	UNDER	-54.37%
Actual Prior Year		\$8,504		\$504,186
Total Fiscal Year 2025 Estimat	e			\$1,995,280
Percent Of Total Estimate Spen	nt			15.21%
Percent Of Budget Year Compl	leted	4 r	month(s)	33.33%

DESCRIPTION: This category consists of advances, transfers, contingencies, auditor/treasurer fees, county board deductions, etc.

COMMENTS: FYTD expenditures are trending less than the forecast. This expenditure group is volatile and occurs randomly throughout the year.



SECTION II

Fiscal Policy



Fiscal Policy



1. Structurally Balanced Budget

The annual Operating Budget will be structurally balanced throughout the budget process. Recurring revenues will equal or exceed recurring expenditures in both the proposed and adopted Operating Budgets. If a structural imbalance occurs, a plan will be developed by the Superintendent and Treasurer to bring the budget back into structural balance.

2. Report on How the Budget Is Balanced

The District Superintendent and Treasurer shall report to the Board on how the budget is balanced with a concise narrative, and if the budget is not in balance, the Superintendent and Treasurer will clearly delineate why and present a plan of options for corrective action within 90 days of the initial report.

3. General Fund Balance

The District shall maintain a General Fund Balance as follows:

• An unencumbered operating reserve equivalent to 10% (36.5 days of operating cash) or more of the General Fund's annual expenditure budget at fiscal year-end.

• The District will also only expend up to 100% of the District's annual available resources minus the prior year's reserve without board approval until an unencumbered operating reserve of 20% is met.

4. Use of One-Time Resources

Once the General Fund budget is brought into structural balance, one-time resources such as proceeds from asset sales, debt refinancing, one-time grants, revenue windfalls, budget savings, and similar non-recurring revenues shall not be used for current or new operating expenses. Appropriate uses of one-time resources include establishing and rebuilding emergency and operating reserves, early retirement of debt, capital expenditures and other non-recurring expenditures.

5. Accounting and Financial Reporting

The District will conform to generally accepted accounting principles as promulgated by Government Account Standards Board (GASB) and the Government Finance Officers Association (GFOA). Reporting will include the following:

• Interim Financial Reports: The Treasurer will prepare monthly financial reports for the Board of Education that analyze and evaluate the District's financial performance based upon the District's spending plan which is a month by month breakdown of anticipated revenues and expenditures for the entire fiscal year.

• Red Flag Exceptions: The Treasurer shall advise the Board of Education of significant negative or positive financial information as soon as he or she becomes aware of it and assesses the impact of the financial information on the District's financial situation.

6. Grants

District Staff will identify, apply for and effectively administer federal, state, local and other grants, which address the District's priorities and policy objectives and provide a positive cost benefit to the District, as determined by the Superintendent or his/her designee.

7. Financial Planning

The District shall develop a long-range financial plan that forecasts General Fund expenditures and revenues, which will include three years of history and five years of projections. The long-range financial plan will be updated and filed with the State of Ohio before every May 31st and October 31st. As part of the budget process, the Treasurer will advise the Board of potential long-range positive and negative trends along with an executive summary of those trends. The long-range financial plan should include an analysis of such factors as:

- State Revenue and Expenditure Impacts
- Legislative Issues Passed and Pending
- Real Estate Development Commercial and Residential
- Demographic Changes Effecting Student Population
- And Other Indicators Affecting Funding and Expenditures

8. General Obligation Debt Limits

In keeping with the policy of fiscal responsibility, the District will stay within the General Assemblies debt limitations of nine percent of its tax valuation, except where allowed by law.

9. Policy Annual Review

Each fiscal year, the District's Community Audit Advisory Committee (CAAC) will review/revise this policy and make recommendations to the Board of Education for adoption.

SECTION III

Cash Summary Report (all funds) Disbursement Summary Report Lebanon CSD Bank Reconciliation Report Lebanon CSD Payroll Reconciliation Report Lebanon CSD Investment Report Lebanon CSD Interest Earnings Report



FUND-SCO	C Description	Initial Cash	MTD Received	FYTD Received	MTD Expended	FYTD Expended	Fund Balance	Encumbrance	Unencumbered Balance
001-0000	General Fund	\$ 23,839,589.55	\$ 2,014,157.24	\$ 27,459,961.61	\$ 5,751,777.79	\$ 22,177,794.15	\$ 29,121,757.01	\$ 5,957,730.63	\$ 23,164,026.38
002-0000	Bond Retirement Fund	9,766,977.68	31,057.13	2,276,280.07	1,768,575.00	1,792,549.81	10,250,707.94	2,564,725.00	7,685,982.94
003-9008	Lebanon Athletic Facilities Improvements	1,914,344.10	3,402.50	16,565.10	87,521.06	1,773,909.76	156,999.44	4,367.01	152,632.43
003-9099	Capital Projects Fund	2,742,281.79	6,867.39	697,366.57	480,542.41	1,496,093.72	1,943,554.64	841,578.44	1,101,976.20
004-9000	Building Fund	46,114.94	141.78	642.13	0.00	0.00	46,757.07	0.00	46,757.07
004-9001	Energy Conservation Fund	9,994.32	0.00	0.00	0.00	0.00	9,994.32	0.00	9,994.32
004-9002	2013 Building Fund LFI	324,393.01	0.00	0.00	0.00	0.00	324,393.01	0.00	324,393.01
004-9003	Building Fund/LFI Interest	(5,697.71)	963.02	4,471.05	0.00	0.00	(1,226.66)	0.00	(1,226.66)
006-0000	Cafeteria Fund	911,949.60	213,697.29	456,089.77	271,601.55	794,971.18	573,068.19	457,315.25	115,752.94
007-9002	Coca-Cola Scholarship Fund	0.00	0.00	1,200.00	0.00	0.00	1,200.00	0.00	1,200.00
007-9003	Lebanon CSD Administration Scholarship Fund	1,553.73	35.02	56.24	0.00	0.00	1,609.97	0.00	1,609.97
007-9006	Dennis Barr Jeffery Memorial Scholarship Fund	122.31	0.51	2.19	0.00	0.00	124.50	0.00	124.50
007-9007	Audrey Aileen Kite Scholarship Fund	138,365.12	576.65	2,466.06	0.00	0.00	140,831.18	0.00	140,831.18
007-9009	Jarod Bennett Memorial Fund	607.20	2.53	10.82	0.00	0.00	618.02	0.00	618.02
007-9013	Donald L. Palmer Scholarship Fund	8,402.56	35.02	149.76	0.00	0.00	8,552.32	0.00	8,552.32
007-9016	Unclaimed Monies Fund	6,664.24	0.00	31,750.94	0.00	0.00	38,415.18	0.00	38,415.18
007-9017	Diversity and Achievement Scholarship	548.28	2.29	9.78	0.00	0.00	558.06	0.00	558.06
007-9019	Gloria Taylor Memorial Scholarship	12,009.75	50.05	214.05	0.00	0.00	12,223.80	0.00	12,223.80
007-9020	Misc. Scholarships	1,000.00	0.00	0.00	0.00	0.00	1,000.00	0.00	1,000.00
007-9100	Molly McCool Memorial Scholarship Fund	242.07	1.01	4.31	0.00	0.00	246.38	0.00	246.38
007-9101	Rosalee Satchell/Domino's Pizza Scholar. Fund	7,411.46	30.89	132.10	0.00	0.00	7,543.56	0.00	7,543.56
008-0000	Louisa Jurey Wright Scholarship Fund	15,790.94	68.45	283.54	0.00	0.00	16,074.48	0.00	16,074.48
008-9001	Michael Rourke Scholarship Fund	3,642.34	15.79	65.40	0.00	0.00	3,707.74	0.00	3,707.74
008-9002	Friends of Academics Scholarship Fund	103,839.85	450.09	1,864.48	0.00	0.00	105,704.33	0.00	105,704.33
008-9004	Ron LeFeber Memorial Scholarship Fund	6,288.65	27.47	163.58	0.00	0.00	6,452.23	0.00	6,452.23
009-9004	LJHS USS Fund	28,802.79	3,358.65	33,100.04	7,732.91	26,919.85	34,982.98	5,300.13	29,682.85
009-9005	LHS USS Fund	230,998.12	18,538.40	137,713.88	21,517.82	122,366.60	246,345.40	108,900.76	137,444.64
009-9006	Bowman USS Fund	4,714.45	3,135.50	32,456.75	3,705.97	34,516.09	2,655.11	2,636.52	18.59
009-9007	Berry USS Fund	2,233.10	1,722.00	16,487.75	6,545.78	19,285.49	(564.64)	6,776.51	(7,341.15)
009-9008	Donovan USS Fund	11,890.78	3,182.50	24,433.25	227.06	9,302.36	27,021.67	2,595.95	24,425.72

FUND-SCO	C Description	Initial Cash	MTD Received	FYTD Received	MTD Expended	FYTD Expended	Fund Balance	Encumbrance	Unencumbered
									Balance
	Art USS Fund	\$ 3.57	\$ 2,137.50	\$ 17,816.45	\$ 36.00	\$ 3,088.70	\$ 14,731.32	\$ 0.00	\$ 14,731.32
009-9010		372.55	230.50	2,545.25	0.00	0.00	2,917.80	0.00	2,917.80
009-9011	Virtual Learning Supplies	7,543.10	0.00	0.00	0.00	0.00	7,543.10	0.00	7,543.10
010-9000	Classroom Facilities Project State Share	(478,279.29)	799,320.00	799,320.00	0.00	377,092.33	(56,051.62)	290,052.93	(346,104.55)
010-9001	Classroom Facilities Project Local Share	(88,314.34)	0.00	377,092.33	0.00	0.00	288,777.99	160,691.25	128,086.74
010-9900	Classroom Facilities State Share/Interest	333,229.87	23.78	23.78	0.00	0.00	333,253.65	0.00	333,253.65
010-9901	Classroom Facilities Local Share/Interest	1,772,051.30	857.29	1,511.23	0.00	0.00	1,773,562.53	0.00	1,773,562.53
018-9000	LJHS Neediest Kids of All	515.46	0.00	0.00	0.00	0.00	515.46	0.00	515.46
018-9001	Bowman Neediest Kids of All	2.38	0.00	2,000.00	500.38	500.38	1,502.00	500.00	1,002.00
018-9002	LJHS Morning Market	6,607.20	218.00	347.00	97.32	135.01	6,819.19	114.99	6,704.20
018-9003	Donovan Neediest Kids of All	829.98	0.00	1,500.00	0.00	0.00	2,329.98	1,000.00	1,329.98
018-9005	Berry Neediest Kids of All	181.97	0.00	1,000.00	148.60	148.60	1,033.37	351.40	681.97
018-9007	LJHS Teachers' Lounge	1,406.87	0.00	61.68	154.29	154.29	1,314.26	100.00	1,214.26
018-9009	LHS Media Center Fund	932.90	21.00	60.00	0.00	0.00	992.90	0.00	992.90
018-9010	Transportation Dept's Lounge	432.81	0.00	58.88	0.00	0.00	491.69	0.00	491.69
018-9011	Donovan Media Center	8,582.83	47.00	224.55	223.09	223.09	8,584.29	31.76	8,552.53
018-9013	Bowman Media Center	11,832.08	35.00	172.00	0.00	0.00	12,004.08	0.00	12,004.08
018-9015	LJHS Building Fund	13,019.12	523.00	1,023.00	1,046.19	1,167.48	12,874.64	850.00	12,024.64
018-9016	Camp Joy (Berry)	11,488.75	0.00	0.00	0.00	11,488.75	0.00	0.00	0.00
018-9019	Donovan Building Fund	586.14	155.00	3,135.52	3,754.01	8,150.07	(4,428.41)	3,139.18	(7,567.59)
018-9021	Bowman Building Fund - Student	29,520.35	727.00	1,500.56	2,450.79	3,672.55	27,348.36	13,999.08	13,349.28
018-9023	Berry Building Fund	4,935.41	229.25	11,754.75	818.18	4,769.04	11,921.12	2,367.80	9,553.32
018-9024	LHS Building Fund	11,365.00	401.00	6,251.24	4,628.83	7,038.82	10,577.42	7,337.02	3,240.40
018-9025	LHS Bridges	2,084.11	2,315.00	2,315.00	0.00	0.00	4,399.11	300.00	4,099.11
018-9027	LJHS Media Center	265.55	0.00	150.00	0.00	0.00	415.55	0.00	415.55
018-9028	Berry Media Center	4,198.32	0.00	65.67	0.00	0.00	4,263.99	1,089.70	3,174.29
018-9029	Ticket Sales Fund	6.48	0.00	0.00	0.00	0.00	6.48	0.00	6.48
018-9031	LJHS - Washington DC Trip	2,830.27	2,000.00	2,720.00	0.00	0.00	5,550.27	0.00	5,550.27
018-9032	LJHS - Harmon Civic Trust Red Ticket Program	891.37	0.00	2,000.00	158.73	158.73	2,732.64	591.27	2,141.37
018-9033	Bowman Book Program Fund	4,050.66	0.00	0.00	0.00	0.00	4,050.66	0.00	4,050.66
018-9034	Warrior Assistance Fund	1,750.00	0.00	0.00	0.00	0.00	1,750.00	0.00	1,750.00
018-9035	Technology Repair Fund	10,220.80	616.35	2,359.20	0.00	1,885.00	10,695.00	115.00	10,580.00
	Making Middle Schools Work Grant	315.00	0.00	0.00	0.00	0.00	315.00	0.00	315.00
019-9003	Greater Cincy Foundation	5.06	0.00	0.00	0.00	5.06	0.00	0.00	0.00

FUND-SCO	C Description	Initial Cash	MTD Received	FYTD Received	MTD Expended	FYTD Expended	Fund Balance	Encumbrance	Unencumbered Balance
	Grant Learning Links		4				,		
019-9005	Greater Cincy Foundation Grant Learning Links	\$ 12.18	\$ 0.00	\$ 0.00	\$ 0.00	\$ 12.18	\$ 0.00	\$ 0.00	\$ 0.00
019-9006	Warren County Board of Dev Disabilites Grant	0.00	0.00	25,000.00	5,360.73	10,721.46	14,278.54	0.00	14,278.54
019-9008	Donovan Economics Program Fund	107.24	0.00	0.00	0.00	107.24	0.00	0.00	0.00
019-9013	Marth Holden Jennings Grant - McAndrews	4,811.25	0.00	0.00	0.00	0.00	4,811.25	0.00	4,811.25
019-9014	Morning Movers Grant	73.33	0.00	2,500.00	879.20	879.20	1,694.13	1,620.80	73.33
	FUSE Grant - Donovan	4,400.00	0.00	0.00	0.00	0.00	4,400.00	0.00	4,400.00
019-9020	LEARNING LINKS GRANT - SENSORY BREAKS LHS	12.21	0.00	0.00	0.00	12.21	0.00	0.00	0.00
019-9022	Hope Squad, Suicide Prevention Grant	283.39	0.00	0.00	0.00	0.00	283.39	0.00	283.39
019-9027		625.03	0.00	0.00	0.00	0.00	625.03	0.00	625.03
019-9028	Learning Links Grant - Career Tech	1,296.00	0.00	0.00	0.00	0.00	1,296.00	0.00	1,296.00
019-9029	High Schools That Work Mini Grant - LHS	1,000.00	0.00	0.00	0.00	0.00	1,000.00	0.00	1,000.00
022-9000	Volleyball Tournament Fund	3,992.00	2,522.00	2,522.00	0.00	0.00	6,514.00	0.00	6,514.00
022-9001	Boys Soccer Tournament Fund	277.00	0.00	0.00	0.00	0.00	277.00	0.00	277.00
022-9004	Wrestling Tournament Fund	1,687.00	0.00	0.00	0.00	1,687.00	0.00	0.00	0.00
022-9006	Softball Tournament Fund	559.00	0.00	0.00	0.00	0.00	559.00	0.00	559.00
022-9007	Football Tournament Fund	3,280.00	0.00	0.00	0.00	3,280.00	0.00	0.00	0.00
022-9010	Boys Lacrosse Tournament Fund	517.00	0.00	0.00	0.00	517.00	0.00	0.00	0.00
034-0000	Classroom Facilities Maintenance .5 Mill	995,270.32	2,270.84	241,725.14	3,250.00	489,888.66	747,106.80	213,983.40	533,123.40
200-9000	Junior Council on World Affairs	1,339.06	0.00	0.00	0.00	0.00	1,339.06	0.00	1,339.06
200-9001		164.94	0.00	0.00	0.00	0.00	164.94	0.00	164.94
200-9003	LHS Drama Club	12,474.38	0.00	0.00	0.00	0.00	12,474.38	0.00	12,474.38
200-9004	LHS French Club	362.22	0.00	0.00	0.00	0.00	362.22	0.00	362.22
200-9005	LHS Spanish Club	748.08	0.00	0.00	0.00	0.00	748.08	0.00	748.08
200-9006	LHS FCCLA	6,107.33	0.00	0.00	270.00	270.00	5,837.33	0.00	5,837.33
200-9007	LHS FBLA	3,639.40	6,305.00	6,305.00	3,570.00	5,310.00	4,634.40	0.00	4,634.40
	LHS National Honor Society	4,236.49	635.00	1,005.00	100.58	485.58	4,755.91	539.42	4,216.49
200-9011	LHS Recording Club	646.89	0.00	0.00	0.00	0.00	646.89	0.00	646.89
200-9012	_	6,215.06	110.00	1,015.00	942.10	2,702.88	4,527.18	1,756.63	2,770.55
	LJHS Student Council	8,833.40	0.00	0.00	0.00	0.00	8,833.40	0.00	8,833.40

FUND-SCO	C Description	Initial Cash	MTD Received	FYTD Received	MTD Expended	FYTD Expended	Fund Balance	Encumbrance	Unencumbered Balance
200-9016	LHS Student Council	\$ 40,671.67	\$ 3,075.44	\$ 33,754.39	\$ 7,905.07	\$ 19,738.13	\$ 54,687.93	\$ 10,451.92	\$ 44,236.01
200-9017	LJHS Warrior Pride Yearbook	15,397.71	0.00	2,477.11	0.00	42.84	17,831.98	157.16	17,674.82
200-9025	Key Club	1,859.26	495.00	495.00	0.00	0.00	2,354.26	416.00	1,938.26
200-9027	LHS Outdoor Adventure Club	1,900.62	0.00	0.00	0.00	0.00	1,900.62	0.00	1,900.62
200-9029	LHS Yearbook	38,711.12	10,690.00	10,690.00	0.00	8,074.00	41,327.12	7,960.24	33,366.88
200-9030	LJHS Spear Club	1,486.77	0.00	0.00	0.00	0.00	1,486.77	0.00	1,486.77
200-9032	LHS Ecology Club	393.22	0.00	0.00	0.00	0.00	393.22	0.00	393.22
200-9035	LJHS Drama Club	31,380.62	1,026.12	1,511.12	2,833.74	3,573.74	29,318.00	6,743.50	22,574.50
200-9037	LJHS Renaissance Academic Success	0.00	0.00	0.00	0.00	322.84	(322.84)	400.00	(722.84)
200-9038	LHS Intramurals	210.27	0.00	0.00	0.00	0.00	210.27	0.00	210.27
200-9040	Daylight Prom	2,596.77	0.00	0.00	0.00	0.00	2,596.77	0.00	2,596.77
200-9045	LJHS Science Club	536.85	0.00	0.00	0.00	0.00	536.85	0.00	536.85
200-9046	LHS Gender Sexuality Alliance (GSA)	887.10	0.00	0.00	0.00	0.00	887.10	0.00	887.10
200-9047	LJHS Builders' Club	22.50	0.00	0.00	0.00	0.00	22.50	0.00	22.50
200-9050	LJHS Pop Culture Club	247.86	0.00	0.00	0.00	0.00	247.86	0.00	247.86
200-9051	LHS Beverage Cart	414.04	0.00	0.00	0.00	0.00	414.04	600.00	(185.96)
200-9054	LHS Hope Squad	1,102.20	0.00	0.00	48.33	145.20	957.00	50.00	907.00
200-9055	LJHS WarZone	568.30	0.00	0.00	0.00	0.00	568.30	0.00	568.30
200-9056	LHS Class of 2024	3,671.82	0.00	0.00	0.00	0.00	3,671.82	2,300.00	1,371.82
200-9057	LHS Class of 2025	5,270.59	0.00	270.00	541.26	541.26	4,999.33	157.64	4,841.69
200-9058	Berry Student Council	422.40	0.00	0.00	0.00	0.00	422.40	0.00	422.40
200-9059	LHS Class of 2026	1,463.66	0.00	2,779.00	373.50	373.50	3,869.16	126.50	3,742.66
200-9060	LHS Maroon Makers	60.00	0.00	0.00	0.00	0.00	60.00	0.00	60.00
200-9061	LHS Class of 2027	873.75	0.00	790.00	0.00	577.70	1,086.05	0.00	1,086.05
200-9062	LHS Class of 2028	0.00	0.00	1,325.00	0.00	900.00	425.00	0.00	425.00
200-9063	LHS Business Academy	0.00	200.00	200.00	268.61	268.61	(68.61)	31.39	(100.00)
300-9401	Varsity Winter Guard	3,995.22	0.00	826.00	3,255.00	3,255.00	1,566.22	0.00	1,566.22
300-9402	Junior Varsity Winter Guard	2,740.57	0.00	0.00	700.00	700.00	2,040.57	0.00	2,040.57
300-9404	LHS Drumline	5,100.34	0.00	0.00	2,730.00	2,833.50	2,266.84	3,382.00	(1,115.16)
300-9406	Orchestra	5,327.68	100.00	14,131.00	0.00	158.83	19,299.85	0.00	19,299.85
300-9500	LHS Athletic Department	19,094.32	38,596.78	217,873.69	41,723.37	177,760.70	59,207.31	119,848.15	(60,640.84)
300-9505	LHS Captain's Council	419.16	0.00	0.00	0.00	0.00	419.16	0.00	419.16
300-9506	Boys Club Volleyball	6,757.67	0.00	160.00	0.00	0.00	6,917.67	1,800.00	5,117.67
300-9513	Indoor Track & Field	1,731.00	0.00	0.00	0.00	0.00	1,731.00	1,500.00	231.00
300-9514	LJHS Athletic Department	12,496.04	5,157.00	20,483.97	3,553.06	21,974.16	11,005.85	5,309.00	5,696.85
300-9515	LJHS Athletic Concessions	855.08	0.00	0.00	0.00	855.08	0.00	0.00	0.00
300-9516	LHS Dance Team	842.01	0.00	0.00	278.00	892.00	(49.99)	0.00	(49.99)
300-9517	LHS Warrior Stack	8,595.67	0.00	0.00	0.00	1,017.60	7,578.07	0.00	7,578.07

FUND-SCO	2 Description	Initial Cash	MTD Received	FYTD Received	MTD Expended	FYTD Expended	Fund Balance	Encumbrance	Unencumbered Balance
300-9993	LHS Baseball Team - Historical Society	\$ 7,549.70	\$ 0.00	\$ 0.00	\$ 0.00	\$ 0.00	\$ 7,549.70	\$ 0.00	\$ 7,549.70
401-9024	St. Francis Auxiliary Services FY24	73,633.15	0.00	0.00	2,867.37	27,029.15	46,604.00	3,055.38	43,548.62
401-9025	St. Francis Auxiliary Services FY25	0.00	203.45	39,680.25	5,827.61	19,285.52	20,394.73	0.00	20,394.73
401-9124	Lebanon United Methodist Kindergarten FY24	9,075.84	0.00	0.00	0.00	3,327.68	5,748.16	497.09	5,251.07
401-9125	Lebanon United Methodist Kinder FY25	0.00	24.78	2,749.37	69.60	293.35	2,456.02	223.75	2,232.27
401-9224	Lebanon Christian Auxiliary Services FY24	102,373.44	0.00	0.00	28,609.57	50,645.78	51,727.66	1,631.06	50,096.60
401-9225	Lebanon Christian Auxiliary Services FY25	0.00	185.96	111,741.67	10,000.72	102,639.90	9,101.77	12,732.50	(3,630.73)
451-9024	FY 24 Network Subsidy	9,705.24	0.00	0.00	0.00	0.00	9,705.24	9,700.00	5.24
451-9025	FY 25 Network Subsidy	0.00	0.00	0.00	0.00	0.00	0.00	8,833.00	(8,833.00)
467-9020	Student Wellness and Success Fund	93,976.81	0.00	0.00	6,246.85	43,680.40	50,296.41	0.00	50,296.41
499-9020	School Safety Grant	11,361.25	0.00	0.00	0.00	11,361.25	0.00	0.00	0.00
499-9025	School Safety Grant OH BWC FY 25	0.00	35,979.60	35,979.60	35,979.60	35,979.60	0.00	0.00	0.00
499-9124	Parent Mentor Grant FY 24	(15.42)	0.00	4,899.09	0.00	4,883.67	0.00	0.00	0.00
499-9125	Parent Mentor Grant FY 25	0.00	3,485.07	3,485.07	2,818.19	6,303.26	(2,818.19)	0.00	(2,818.19)
499-9224	Skills Trainer Project Grant FY24	(11,400.00)	0.00	11,400.00	0.00	0.00	0.00	0.00	0.00
499-9225	Skills Trainer Project Grant FY25	0.00	0.00	0.00	0.00	0.00	0.00	5,360.73	(5,360.73)
499-9424	OH Attorney General School_Law Enfor Technology Grant FY24	30,000.00	0.00	0.00	0.00	0.00	30,000.00	0.00	30,000.00
499-9524	OH Attorney General School Safety Grant FY24	22,744.69	0.00	0.00	0.00	22,744.69	0.00	0.00	0.00
507-9123		0.00	74,402.61	74,402.61	0.00	74,402.61	0.00	0.00	0.00
516-9024	IDEA, PART B FY 24	(79,346.53)	0.00	195,146.86	0.00	228,644.02	(112,843.69)	8,350.00	(121,193.69)
516-9025	IDEA, PART B FY 25	0.00	0.00	0.00	99,083.53	213,633.51	(213,633.51)	0.00	(213,633.51)
536-9025	Title I Supplemental School Impr - Stimulus A	0.00	0.00	0.00	0.00	0.00	0.00	95,500.00	(95,500.00)
551-9024	Title III, LEP FY 24	(360.38)	0.00	1,081.14	0.00	1,513.47	(792.71)	0.00	(792.71)
551-9025	Title III, LEP FY 25	0.00	0.00	0.00	832.62	1,481.43	(1,481.43)	5,770.00	(7,251.43)
572-9024	TITLE I FY 24	(98,207.01)	0.00	159,679.76	798.60	175,727.21	(114,254.46)	1.40	(114,255.86)
572-9025	TITLE I FY 25	0.00	8,111.01	21,711.57	87,914.55	110,055.52	(88,343.95)	8,998.46	(97,342.41)
572-9125	Expanding Opportunities Grant FY25	0.00	0.00	0.00	0.00	41,600.00	(41,600.00)	548.73	(42,148.73)
584-9024	Title IV-A Student Support & Acad. Enrich.	(24,000.00)	0.00	24,000.00	0.00	7,609.53	(7,609.53)	0.00	(7,609.53)
584-9025	Title IV-A Student Support	0.00	0.00	0.00	898.40	1,311.69	(1,311.69)	26,900.00	(28,211.69)

FUND-SCO	C Description	Initial Cash	MTD Received	FYTD Received	MTD Expended	FYTD Expended	Fund Balance	Encumbrance	Unencumbered Balance
	& Acad. Enrich.								
587-9024	IDEA, Early Childhood Education FY 24	\$ (1,788.55)	\$ 0.00	\$ 1,788.55	\$ 0.00	\$ 0.00	\$ 0.00	\$ 0.00	\$ 0.00
587-9025	IDEA, Early Childhood Education FY 25	0.00	0.00	0.00	8,959.00	8,959.00	(8,959.00)	0.00	(8,959.00)
590-9024	TITLE II-A FY 24	0.00	0.00	20,097.21	0.00	20,097.21	0.00	0.00	0.00
590-9025	TITLE II-A FY 25	0.00	0.00	21,711.57	8,111.01	21,711.57	0.00	0.00	0.00
599-9023	School Safety Grant OFCC FY23	88,776.44	0.00	0.00	0.00	88,776.44	0.00	0.00	0.00
Grand Total		\$ 43,325,691.38	\$ 3,304,951.50	\$ 33,748,342.05	\$ 8,791,363.53	\$ 30,750,962.47	\$ 46,323,070.96	\$ 11,001,793.43	\$ 35,321,277.53

Reference Number Ch	eck Number Type Date	Name	Vendor # Status	Reconcile Date Void Da	te Amount
50236	0 ACCOUNTS_PAYA 10/2/2024 BLE	WARREN COUNTY AUDITOR	901050 VOID	10/2/2024	\$ 258,450.99
50237	0 ACCOUNTS_PAYA 10/2/2024 BLE	HOMETOWN TICKETING, INC	810521 VOID	10/2/2024	2,597.75
50283	191847 ACCOUNTS_PAYA 10/15/2024 BLE	APPLE INC.	10920 RECONCILED	10/31/2024	2,037.00
50332	191848 ACCOUNTS_PAYA 10/15/2024 BLE	INSTITUTE FOR EDUCATIONAL	20236 OUTSTANDING		825.00
50403	191849 ACCOUNTS_PAYA 10/15/2024 BLE	BECKMAN ENVIRONMENTA L	20330 RECONCILED	10/31/2024	133.80
50436	191850 ACCOUNTS_PAYA 10/15/2024 BLE	E BETHESDA HEALTHCARE INC.	20453 RECONCILED	10/31/2024	257.00
50475	191851 ACCOUNTS_PAYA 10/15/2024 BLE	BLICK ART MATERIALS	20520 RECONCILED	10/31/2024	36.00
50381	191852 ACCOUNTS_PAYA 10/15/2024 BLE	BSN SPORTS , LLC	20920 RECONCILED	10/31/2024	4,527.34
50454	191853 ACCOUNTS_PAYA 10/15/2024 BLE	BURGER; NICOLE	21035 OUTSTANDING		415.00
50287	191854 ACCOUNTS_PAYA 10/15/2024 BLE	CDW GOVERNMENT INC.	30015 RECONCILED	10/31/2024	2,159.49
50305	191855 ACCOUNTS_PAYA 10/15/2024 BLE	CALLAHAN; RANDY	30048 OUTSTANDING		1.34
50257	191856 ACCOUNTS_PAYA 10/15/2024 BLE	DUKE ENERGY PAYMENT PROCESSING	30760 RECONCILED	10/31/2024	3,448.24
50363	191857 ACCOUNTS_PAYA 10/15/2024 BLE	CINTAS	30810 RECONCILED	10/31/2024	394.38
50338	191858 ACCOUNTS_PAYA 10/15/2024 BLE	THE CITY OF LEBANON	30840 RECONCILED	10/31/2024	75,071.05
50297	191859 ACCOUNTS_PAYA 10/15/2024 BLE	THE CITY OF LEBANON	30841 RECONCILED	10/31/2024	26,116.68
50358	191860 ACCOUNTS_PAYA 10/15/2024 BLE	CONNOR ELECTRIC CO.	31230 RECONCILED	10/31/2024	638.00
50385	191861 ACCOUNTS_PAYA 10/15/2024 BLE	CORPORATE DOCUMENT SOLUTIONS	31381 RECONCILED	10/31/2024	1,615.00
50345	191862 ACCOUNTS_PAYA 10/15/2024 BLE	CULLIGAN OF FAIRBORN	31760 RECONCILED	10/31/2024	661.66
50410	191863 ACCOUNTS_PAYA 10/15/2024 BLE	DALTON; BRIAN	40055 RECONCILED	10/31/2024	139.02
50271	191864 ACCOUNTS_PAYA 10/15/2024 BLE	DELL MARKETING L.P.	40323 RECONCILED	10/31/2024	1,367.91
50275	191865 ACCOUNTS_PAYA 10/15/2024 BLE	DEMCO INC.	40352 RECONCILED	10/31/2024	223.09

Reference Number	Check Number Type	Date	Name	Vendor # Status	Reconcile Date Void Date	Amount
50335	191866 ACCOUNTS_PAYA BLE	10/15/2024	DUFF; JENNIFER	40813 RECONCILED	10/31/2024	\$ 35.00
50296	191867 ACCOUNTS_PAYA BLE	10/15/2024	U.S. BANK	50555 RECONCILED	10/31/2024	3,038.00
50394	191868 ACCOUNTS_PAYA BLE	10/15/2024	ENNIS BRITTON	50660 RECONCILED	10/31/2024	2,920.50
50259	191869 ACCOUNTS_PAYA	10/15/2024	CO, LPA GORDON FOOD	70449 RECONCILED	10/31/2024	25,171.66
50315	BLE 191870 ACCOUNTS_PAYA	10/15/2024	SERVICE HAHN; RACHEL	80000 RECONCILED	10/31/2024	8.05
50376	BLE 191871 ACCOUNTS_PAYA	10/15/2024	HAMILTON	80138 RECONCILED	10/31/2024	30,991.25
50398	BLE 191872 ACCOUNTS_PAYA	10/15/2024	COUNTY ESC HOBART SERVICE	80813 RECONCILED	10/31/2024	770.84
50258	BLE 191873 ACCOUNTS_PAYA BLE	10/15/2024	HOME DEPOT CREDIT SERVICES	80907 RECONCILED	10/31/2024	457.28
50402	191874 ACCOUNTS_PAYA BLE	10/15/2024	JARRETT PUBLISHING CO.	100158 RECONCILED	10/31/2024	3,509.00
50457	191875 ACCOUNTS_PAYA BLE	10/15/2024	KINGS LOCAL SCHOOL DISTRICT	110300 OUTSTANDING		250.00
50460	191876 ACCOUNTS_PAYA BLE	10/15/2024	KOCH REFRIGERATION CO.	110442 RECONCILED	10/31/2024	185.00
50311	191877 ACCOUNTS_PAYA BLE	10/15/2024	KROGER CO.	110545 RECONCILED	10/31/2024	1,029.04
50326	191878 ACCOUNTS_PAYA BLE	10/15/2024	KOI AUTO PARTS	120430 RECONCILED	10/31/2024	1,224.45
50384	191879 ACCOUNTS_PAYA BLE	10/15/2024	LEBANON HIGH SCHOOL	120630 RECONCILED	10/31/2024	110.77
50306	191880 ACCOUNTS_PAYA BLE	10/15/2024	LOWE'S	121095 RECONCILED	10/31/2024	223.40
50351	191881 ACCOUNTS_PAYA BLE	10/15/2024	MFAC LLC	129900 RECONCILED	10/31/2024	1,280.00
50266	191882 ACCOUNTS_PAYA BLE	10/15/2024	ALLIED SUPPLY COMPANY	130350 RECONCILED	10/31/2024	258.08
50355	191883 ACCOUNTS_PAYA BLE	10/15/2024	MASON HIGH SCHOOL	130594 RECONCILED	10/31/2024	150.00
50416	191884 ACCOUNTS_PAYA	10/15/2024	SCHOOL MCHENRY; SHERI	130745 RECONCILED	10/31/2024	51.38
50380	BLE 191885 ACCOUNTS_PAYA	10/15/2024	MULTI-HEALTH	131047 RECONCILED	10/31/2024	475.00
50461	BLE 191886 ACCOUNTS_PAYA	10/15/2024	SYSTEMS INC. MODERN OFFICE	131480 RECONCILED	10/31/2024	7,321.37
50322	BLE 191887 ACCOUNTS_PAYA BLE	10/15/2024	METHODS NORWOOD HARDWARE & SUPPLY CO.	140470 RECONCILED	10/31/2024	3,442.00

Reference Number Che	eck Number Type	Date	Name	Vendor # Status	Reconcile Date	Void Date Amount
50309	191888 ACCOUNTS_PAYA 1 BLE	0/15/2024	OASPA	150106 OUTSTANDING		\$ 500.00
50432	191889 ACCOUNTS_PAYA 1 BLE	0/15/2024	TREASURER STATE OF OHIO	150201 OUTSTANDING		136.50
50356	191890 ACCOUNTS_PAYA 1 BLE	0/15/2024	HENCEY; ALISSA	150355 OUTSTANDING		734.32
50284	191891 ACCOUNTS_PAYA 1 BLE	0/15/2024	PALMER; LORI	160043 OUTSTANDING		39.06
50279	191892 ACCOUNTS_PAYA 1 BLE	0/15/2024	PHILLIPS SUPPLY CO.	160320 RECONCILED	10/31/2024	10,641.92
50453	191893 ACCOUNTS_PAYA 1 BLE	0/15/2024	PRIEST; KATHLEEN	160659 RECONCILED	10/31/2024	87.76
50463	191894 ACCOUNTS_PAYA 1 BLE	0/15/2024	RYDALCH; JANIS	180840 RECONCILED	10/31/2024	38.41
50414	191895 ACCOUNTS_PAYA 1 BLE	0/15/2024	SCHOLASTIC INC.	190290 RECONCILED	10/31/2024	543.04
50262	191896 ACCOUNTS_PAYA 1 BLE	0/15/2024	SCHOLASTIC MAGAZINES	190326 RECONCILED	10/31/2024	4,652.00
50337	191897 ACCOUNTS_PAYA 1 BLE	0/15/2024	SCHOOL DATEBOOKS INC.	190356 RECONCILED	10/31/2024	1,159.20
50268	191898 ACCOUNTS_PAYA 1 BLE	0/15/2024	SERGENT: SARAH	190625 RECONCILED	10/31/2024	240.00
50441	191899 ACCOUNTS_PAYA 1 BLE	0/15/2024	SILCO FIRE & SECURITY	191013 RECONCILED	10/31/2024	882.00
50282	191900 ACCOUNTS_PAYA 1 BLE	0/15/2024	STERLING PAPER COMPANY	191837 RECONCILED	10/31/2024	5,577.70
50366	191901 ACCOUNTS_PAYA 1 BLE	0/15/2024	STIGLER SUPPLY CO.	191859 RECONCILED	10/31/2024	615.57
50470	191902 ACCOUNTS_PAYA 1 BLE	0/15/2024	O'CONNOR; LYDIA	192218 RECONCILED	10/31/2024	600.00
50377	191903 ACCOUNTS_PAYA 1 BLE	0/15/2024	TOWNE PEST CONTROL	200392 RECONCILED	10/31/2024	300.00
50367	191904 ACCOUNTS_PAYA 1 BLE	0/15/2024	TROPHY AWARDS	200559 RECONCILED	10/31/2024	153.79
50458	191905 ACCOUNTS_PAYA 1 BLE	0/15/2024	TROY CITY SCHOOLS	200569 RECONCILED	10/31/2024	200.00
50382	191906 ACCOUNTS_PAYA 1 BLE	.0/15/2024	VERTICAL SYSTEMS ELEVATOR	220162 RECONCILED	10/31/2024	218.36
50302	191907 ACCOUNTS_PAYA 1 BLE	0/15/2024	CAPITAL ONE	220900 RECONCILED	10/31/2024	2,244.90
50263	191908 ACCOUNTS_PAYA 1 BLE	0/15/2024	WARREN COUNTY ESC	230196 RECONCILED	10/31/2024	410,357.10
50277	191909 ACCOUNTS_PAYA 1 BLE	0/15/2024	WEST MUSIC COMPANY	230420 RECONCILED	10/31/2024	243.94
50435	191910 ACCOUNTS_PAYA 1 BLE	0/15/2024	BUSKIRK; ROBYN	610032 RECONCILED	10/31/2024	86.53
50340	191911 ACCOUNTS_PAYA 1	0/15/2024	SPENCE: ANNA	676001 RECONCILED	10/31/2024	62.60

Reference Number Che	eck Number Type Date	Name	Vendor # Status	Reconcile Date Void Date	Amount
	BLE	MARATOS			
50462	191912 ACCOUNTS_PAYA 10/15/2024 BLE	HEALY AWARDS INC.	801927 RECONCILED	10/31/2024	\$ 1,069.81
50331	191913 ACCOUNTS_PAYA 10/15/2024 BLE	PRO-ED INC.	801957 RECONCILED	10/31/2024	233.20
50342	191914 ACCOUNTS_PAYA 10/15/2024 BLE	J.W. PEPPER & SON INC.	802092 RECONCILED	10/31/2024	758.57
50442	191915 ACCOUNTS_PAYA 10/15/2024 BLE	OHSAA	802132 RECONCILED	10/31/2024	1,250.00
50364	191916 ACCOUNTS_PAYA 10/15/2024 BLE	DUNING, CONI	802281 RECONCILED	10/31/2024	278.00
50294	191917 ACCOUNTS_PAYA 10/15/2024 BLE	SCHOLASTIC INC.	802291 RECONCILED	10/31/2024	1,305.44
50392	191918 ACCOUNTS_PAYA 10/15/2024 BLE	LINKS; LANCE	802457 RECONCILED	10/31/2024	380.00
50319	191919 ACCOUNTS_PAYA 10/15/2024 BLE	Ace Hardware W.C.	802545 RECONCILED	10/31/2024	37.88
50448	191920 ACCOUNTS_PAYA 10/15/2024 BLE	SOUTHWESTERN OHIO SERVICES	802571 RECONCILED	10/31/2024	650.00
50413	191921 ACCOUNTS_PAYA 10/15/2024 BLE	FRANZ; CLIFTON	802828 OUTSTANDING		21.45
50346	191922 ACCOUNTS_PAYA 10/15/2024 BLE	FLORENCE, STEPHEN	802844 RECONCILED	10/31/2024	230.00
50348	191923 ACCOUNTS_PAYA 10/15/2024 BLE	Miamisburg City Schools	802980 OUTSTANDING		50.00
50349	191924 ACCOUNTS_PAYA 10/15/2024 BLE	MCGINNESS, CELESTE	803051 RECONCILED	10/31/2024	80.40
50360	191925 ACCOUNTS_PAYA 10/15/2024 BLE	4IMPRINT, INC.	803345 RECONCILED	10/31/2024	349.36
50303	191926 ACCOUNTS_PAYA 10/15/2024 BLE	STEVE'S PIANO SERVICE	803419 OUTSTANDING		680.00
50393	191927 ACCOUNTS_PAYA 10/15/2024 BLE	CAROLINA CROWN, INC.	803539 OUTSTANDING		129.85
50290	191928 ACCOUNTS_PAYA 10/15/2024 BLE	KLOSTERMAN BAKING COMPANY	803558 RECONCILED	10/31/2024	1,760.63
50320	191929 ACCOUNTS_PAYA 10/15/2024 BLE	TARR, LAUREN	803572 RECONCILED	10/31/2024	1,730.91
50339	191930 ACCOUNTS_PAYA 10/15/2024 BLE	AMERICAN RED CROSS	803954 RECONCILED	10/31/2024	4,831.00
50293	191931 ACCOUNTS_PAYA 10/15/2024 BLE	W.R. HACKETT, INC.	804035 RECONCILED	10/31/2024	5,344.40
50396	191932 ACCOUNTS_PAYA 10/15/2024 BLE	AIRGAS USA LLC	804036 RECONCILED	10/31/2024	291.78
50371	191933 ACCOUNTS_PAYA 10/15/2024 BLE	EDUCATIONAL SERVICE CENTER	804135 RECONCILED	10/31/2024	1,200.00
50450	191934 ACCOUNTS_PAYA 10/15/2024	A&A SAFETY INC.	804177 RECONCILED	10/31/2024	1,260.00

Reference Number Che	eck Number Type Date	Name	Vendor # Status	Reconcile Date Void Date	Amount
	BLE				
50401	191935 ACCOUNTS_PAYA 10/15/2024 BLE	SAFETY-KLEEN SYSTEMS INC.	804198 RECONCILED	10/31/2024	\$ 398.71
50347	191936 ACCOUNTS_PAYA 10/15/2024 BLE	AWARDS OF EXCELLENCE	804212 OUTSTANDING		192.00
50415	191937 ACCOUNTS_PAYA 10/15/2024 BLE	Butler, Ray	804589 RECONCILED	10/31/2024	750.00
50437	191938 ACCOUNTS_PAYA 10/15/2024 BLE	BUTLER CO. ESC	804648 RECONCILED	10/31/2024	22,238.44
50323	191939 ACCOUNTS_PAYA 10/15/2024 BLE	RUMPKE OF OHIO INC.	804873 RECONCILED	10/31/2024	8,658.82
50409	191940 ACCOUNTS_PAYA 10/15/2024 BLE	HERSHEY CREAMERY COMPANY	804945 RECONCILED	10/31/2024	2,555.40
50447	191941 ACCOUNTS_PAYA 10/15/2024 BLE	HUDL	805396 RECONCILED	10/31/2024	499.96
50400	191942 ACCOUNTS_PAYA 10/15/2024 BLE	FERRERO, BUTCH	805418 RECONCILED	10/31/2024	58.14
50375	191943 ACCOUNTS_PAYA 10/15/2024 BLE	BOLDEN INSTRUMENT, INC.	805564 RECONCILED	10/31/2024	750.00
50333	191944 ACCOUNTS_PAYA 10/15/2024 BLE	NWEA	805566 OUTSTANDING		2,790.00
50269	191945 ACCOUNTS_PAYA 10/15/2024 BLE	DIESEL INJECTION SERVICE CO.	805582 RECONCILED	10/31/2024	15,114.89
50260	191946 ACCOUNTS_PAYA 10/15/2024 BLE	INTERSTATE BILLING SERVICE INC	805667 RECONCILED	10/31/2024	12,128.36
50427	191947 ACCOUNTS_PAYA 10/15/2024 BLE	BIERKAN; MARGARET	805945 RECONCILED	10/31/2024	230.00
50278	191948 ACCOUNTS_PAYA 10/15/2024 BLE	OAPSA TREASURER	806147 RECONCILED	10/31/2024	305.00
50313	191949 ACCOUNTS_PAYA 10/15/2024 BLE	CHARD SNYDER & ASSOCIATES	806236 RECONCILED	10/31/2024	1,113.00
50318	191950 ACCOUNTS_PAYA 10/15/2024 BLE	NYE; TARA	806488 RECONCILED	10/31/2024	91.94
50352	191951 ACCOUNTS_PAYA 10/15/2024 BLE	GRALER; MARGO	806489 VOID	10/24/2024	56.79
50365	191952 ACCOUNTS_PAYA 10/15/2024 BLE	FRANK; ANNA	806490 OUTSTANDING		76.37
50329	191953 ACCOUNTS_PAYA 10/15/2024 BLE	HODGES; KRISTEN	806523 RECONCILED	10/31/2024	51.64
50317	191954 ACCOUNTS_PAYA 10/15/2024 BLE	MIL-BAR PLASTICS INC.	806826 RECONCILED	10/31/2024	206.56
50350	191955 ACCOUNTS_PAYA 10/15/2024 BLE	CTL CORPORATION	806880 RECONCILED	10/31/2024	1,936.44
50466	191956 ACCOUNTS_PAYA 10/15/2024	WOOD, CASEY	806931 RECONCILED	10/31/2024	14.20

Reference Number Cl	heck Number Type D	ate Name	Vendor # Status	Reconcile Date Void Date	Amount
	BLE				
50406	191957 ACCOUNTS_PAYA 10/15/2 BLE	2024 COLLINS, THOMAS (TJ)	806959 RECONCILED	10/31/2024	\$ 723.97
50369	191958 ACCOUNTS_PAYA 10/15/2 BLE		807081 RECONCILED	10/31/2024	1,433.43
50298	191959 ACCOUNTS_PAYA 10/15/2 BLE	BIERKAN; MARK	807098 RECONCILED	10/31/2024	230.00
50405	191960 ACCOUNTS_PAYA 10/15/2 BLE	2024 PRC TECHNOLOGY GROUP LLC	807187 OUTSTANDING		22,171.00
50451	191961 ACCOUNTS_PAYA 10/15/2 BLE		807346 RECONCILED	10/31/2024	37.67
50421	191962 ACCOUNTS_PAYA 10/15/2 BLE	2024 WOMACK, CARISSA	807394 OUTSTANDING		47.32
50388	191963 ACCOUNTS_PAYA 10/15/2 BLE		807427 RECONCILED	10/31/2024	50.52
50387	191964 ACCOUNTS_PAYA 10/15/2 BLE	HAUER MUSIC	807434 RECONCILED	10/31/2024	175.60
50324	191965 ACCOUNTS_PAYA 10/15/2 BLE	AUER, CAMERON	807435 RECONCILED	10/31/2024	1,330.92
50343	191966 ACCOUNTS_PAYA 10/15/2 BLE	2024 MCHALE, ERYN	807451 RECONCILED	10/31/2024	168.82
50272	191967 ACCOUNTS_PAYA 10/15/2 BLE	2024 SUNRISE COOPERATIVE INC.	807482 RECONCILED	10/31/2024	832.70
50334	191968 ACCOUNTS_PAYA 10/15/2 BLE		807483 RECONCILED	10/31/2024	54.29
50310	191969 ACCOUNTS_PAYA 10/15/2 BLE		807517 RECONCILED	10/31/2024	149.99
50289	191970 ACCOUNTS_PAYA 10/15/2 BLE		807700 RECONCILED	10/31/2024	2,135.00
50325	191971 ACCOUNTS_PAYA 10/15/2 BLE	2024 CHANGEPOINT LEARNING LLC	807721 RECONCILED	10/31/2024	3,300.00
50468	191972 ACCOUNTS_PAYA 10/15/2 BLE		807730 OUTSTANDING		260.00
50304	191973 ACCOUNTS_PAYA 10/15/2 BLE		807735 RECONCILED	10/31/2024	287.50
50307	191974 ACCOUNTS_PAYA 10/15/2 BLE		807838 RECONCILED	10/31/2024	205.00
50439	191975 ACCOUNTS_PAYA 10/15/2 BLE		807846 RECONCILED	10/31/2024	3,655.00
50433	191976 ACCOUNTS_PAYA 10/15/2 BLE	2024 A BOOK COMPANY, LLC	807922 RECONCILED	10/31/2024	254.74
50328	191977 ACCOUNTS_PAYA 10/15/2 BLE		808116 RECONCILED	10/31/2024	11.30
50446	191978 ACCOUNTS_PAYA 10/15/2	2024 EAST MAIN	808122 OUTSTANDING		120.00

Reference Number Chec	k Number Type Date	Name	Vendor # Status	Reconcile Date Void Date	Amount
	BLE	PRODUCTIONS			
50281	191979 ACCOUNTS_PAYA 10/15/2024 BLE	MAKEMUSIC INC.	808201 RECONCILED	10/31/2024	\$ 5,715.97
50378	191980 ACCOUNTS_PAYA 10/15/2024 BLE	OHIO CAT	808222 RECONCILED	10/31/2024	190.06
50370	191981 ACCOUNTS_PAYA 10/15/2024 BLE	PREMIER OCCUPATIONAL HEALTH	808251 RECONCILED	10/31/2024	2,179.22
50440	191982 ACCOUNTS_PAYA 10/15/2024 BLE	HOLTKAMP; MAGGIE	808338 RECONCILED	10/31/2024	78.34
50265	191983 ACCOUNTS_PAYA 10/15/2024 BLE	DEBRA-KUEMPEL	808405 RECONCILED	10/31/2024	589.20
50273	191984 ACCOUNTS_PAYA 10/15/2024 BLE	FAMILY, CAREER AND COMMUNITY	808494 RECONCILED	10/31/2024	270.00
50417	191985 ACCOUNTS_PAYA 10/15/2024 BLE	SOUTHEASTERN EQUIPMENT CO. INC	808501 RECONCILED	10/31/2024	1,417.99
50362	191986 ACCOUNTS_PAYA 10/15/2024 BLE	ACE RADIATOR INC.	808557 RECONCILED	10/31/2024	1,380.03
50341	191987 ACCOUNTS_PAYA 10/15/2024 BLE	DEL VALLE; MARIA	808611 RECONCILED	10/31/2024	739.76
50422	191988 ACCOUNTS_PAYA 10/15/2024 BLE	COMMERCIAL PARTS & SERVICE	808635 RECONCILED	10/31/2024	377.50
50264	191989 ACCOUNTS_PAYA 10/15/2024 BLE	AMAZON CAPITAL SERVICES	808695 RECONCILED	10/31/2024	6,509.06
50308	191990 ACCOUNTS_PAYA 10/15/2024 BLE	SOUTHERN OHIO PIZZA INC	808724 RECONCILED	10/31/2024	2,007.00
50312	191991 ACCOUNTS_PAYA 10/15/2024 BLE	CINCINNATI CENTER FOR AUTISM	808734 RECONCILED	10/31/2024	17,772.72
50291	191992 ACCOUNTS_PAYA 10/15/2024 BLE	LITERACY RESOURCES LLC	808891 RECONCILED	10/31/2024	2,136.00
50327	191993 ACCOUNTS_PAYA 10/15/2024 BLE	QBS LLC	808908 RECONCILED	10/31/2024	18.00
50476	191994 ACCOUNTS_PAYA 10/15/2024 BLE	Buchert; Jamie	808958 RECONCILED	10/31/2024	21.90
50425	191995 ACCOUNTS_PAYA 10/15/2024 BLE	STOTTS; NICK	809098 RECONCILED	10/31/2024	200.00
50449	191996 ACCOUNTS_PAYA 10/15/2024 BLE	KEITH PANTLING	809109 RECONCILED	10/31/2024	108.00
50299	191997 ACCOUNTS_PAYA 10/15/2024 BLE	COLLINS; LINDSAY	809110 RECONCILED	10/31/2024	717.34
50452	191998 ACCOUNTS_PAYA 10/15/2024 BLE	SMITH; CHRISTY	809116 RECONCILED	10/31/2024	348.50
50314	191999 ACCOUNTS_PAYA 10/15/2024	SLAM SERVICES:	809119 RECONCILED	10/31/2024	3,730.00

Reference Number Che	ck Number Type Date	Name	Vendor # Status	Reconcile Date Void Date	Amount
	BLE	SPORTS LINING &			
50465	192000 ACCOUNTS_PAYA 10/15/2024 BLE	CORBITT GRAPHICS LLC	809124 RECONCILED	10/31/2024	\$ 1,699.20
50285	192001 ACCOUNTS_PAYA 10/15/2024 BLE	AFFORDABLE LANGUAGE SERVICES	809194 RECONCILED	10/31/2024	165.30
50267	192002 ACCOUNTS_PAYA 10/15/2024 BLE	SPEAR IT SHOP LLC	809244 RECONCILED	10/31/2024	3,428.25
50390	192003 ACCOUNTS_PAYA 10/15/2024 BLE	ZANOLA; MEAGAN	809412 RECONCILED	10/31/2024	118.94
50288	192004 ACCOUNTS_PAYA 10/15/2024 BLE	SCHOOL SPECIALTY LLC	809420 RECONCILED	10/31/2024	378.47
50270	192005 ACCOUNTS_PAYA 10/15/2024 BLE	ALCOR SUPPLY COMPANY	809425 RECONCILED	10/31/2024	8,359.95
50431	192006 ACCOUNTS_PAYA 10/15/2024 BLE	Wendy Anderson	809452 RECONCILED	10/31/2024	1,858.56
50438	192007 ACCOUNTS_PAYA 10/15/2024 BLE	PJ PROMOTIONS LLC	809552 RECONCILED	10/31/2024	1,046.19
50292	192008 ACCOUNTS_PAYA 10/15/2024 BLE	TRESONA MULTIMEDIA; LLC	809558 RECONCILED	10/31/2024	420.00
50444	192009 ACCOUNTS_PAYA 10/15/2024 BLE	FORMAL FASHIONS INC.	809627 RECONCILED	10/31/2024	113.00
50301	192010 ACCOUNTS_PAYA 10/15/2024 BLE	VARSITY SPIRIT	809661 RECONCILED	10/31/2024	350.00
50430	192011 ACCOUNTS_PAYA 10/15/2024 BLE	WORLD FUEL SERVICES INC.	809664 RECONCILED	10/31/2024	1,263.92
50379	192012 ACCOUNTS_PAYA 10/15/2024 BLE	FOLLETT CONTENT SOLUTIONS	809666 RECONCILED	10/31/2024	3,125.57
50336	192013 ACCOUNTS_PAYA 10/15/2024 BLE	HADDIX; GINGER	809701 OUTSTANDING		17.81
50344	192014 ACCOUNTS_PAYA 10/15/2024 BLE	HARRINGTON: COLT	809789 RECONCILED	10/31/2024	373.50
50473	192015 ACCOUNTS_PAYA 10/15/2024 BLE	FIREPLACE INC	809882 RECONCILED	10/31/2024	1,360.00
50353	192016 ACCOUNTS_PAYA 10/15/2024 BLE	CINCINNATI OCCUPATIONAL THERAPY INSTITUTE	809884 RECONCILED	10/31/2024	510.00
50300	192017 ACCOUNTS_PAYA 10/15/2024 BLE	ROBERT REYNOLDS	809929 RECONCILED	10/31/2024	113.95
50467	192018 ACCOUNTS_PAYA 10/15/2024 BLE	HILKERT; ADDISON	809936 RECONCILED	10/31/2024	933.31
50429	192019 ACCOUNTS_PAYA 10/15/2024 BLE	THE CHILDREN'S HOME OF CINCINNATI	809940 RECONCILED	10/31/2024	7,959.00

Reference Number Che	ck Number Type Date	Name	Vendor # Status	Reconcile Date Void Date	Amount
		OHIO			
50397	192020 ACCOUNTS_PAYA 10/15/2024 BLE	KING; CAELAN	809949 RECONCILED	10/31/2024	\$ 116.60
50261	192021 ACCOUNTS_PAYA 10/15/2024 BLE	OHIO SCHOLAR TRANSPORT	809952 RECONCILED	10/31/2024	37,185.00
50404	192022 ACCOUNTS_PAYA 10/15/2024 BLE	SECURLY INC	810034 RECONCILED	10/31/2024	1,068.57
50445	192023 ACCOUNTS_PAYA 10/15/2024 BLE	LEAD TRAINING	810036 RECONCILED	10/31/2024	2,500.00
50420	192024 ACCOUNTS_PAYA 10/15/2024 BLE	AMY STEVENS	810048 RECONCILED	10/31/2024	2,694.57
50383	192025 ACCOUNTS_PAYA 10/15/2024 BLE	HEATHER FRANKS	810054 OUTSTANDING		418.65
50330	192026 ACCOUNTS_PAYA 10/15/2024 BLE	MILLCRAFT PAPER COMPANY	810141 RECONCILED	10/31/2024	1,876.50
50412	192027 ACCOUNTS_PAYA 10/15/2024 BLE	BRICKER GRAYDON LLP	810148 RECONCILED	10/31/2024	260.00
50286	192028 ACCOUNTS_PAYA 10/15/2024 BLE	IGS VENTURES, INC	810167 RECONCILED	10/31/2024	1,070.28
50357	192029 ACCOUNTS_PAYA 10/15/2024 BLE	JENNI WALLACE	810176 RECONCILED	10/31/2024	810.46
50395	192030 ACCOUNTS_PAYA 10/15/2024 BLE	OFFICE 360	810289 RECONCILED	10/31/2024	2,760.00
50471	192031 ACCOUNTS_PAYA 10/15/2024 BLE	MCCROBY; ALEX	810304 RECONCILED	10/31/2024	375.00
50426	192032 ACCOUNTS_PAYA 10/15/2024 BLE	AMBER SCHMELICK	810327 RECONCILED	10/31/2024	13.00
50455	192033 ACCOUNTS_PAYA 10/15/2024 BLE	JENIFER MOORHEAD	810334 RECONCILED	10/31/2024	21.66
50386	192034 ACCOUNTS_PAYA 10/15/2024 BLE	GENESIS EDUCATION INC	810342 OUTSTANDING		715.00
50443	192035 ACCOUNTS_PAYA 10/15/2024 BLE	THE PRACTICE CENTER, INC.	810358 RECONCILED	10/31/2024	1,387.00
50478	192036 ACCOUNTS_PAYA 10/15/2024 BLE	FRANK ALEXANDER VANSKOYCK III	810414 RECONCILED	10/31/2024	750.00
50424	192037 ACCOUNTS_PAYA 10/15/2024 BLE	MEGAN GRIPPA	810425 RECONCILED	10/31/2024	337.10
50419	192038 ACCOUNTS_PAYA 10/15/2024 BLE	WINSTEL CONTROLS INC	810463 RECONCILED	10/31/2024	325.97
50280	192039 ACCOUNTS_PAYA 10/15/2024 BLE	T-MOBILE	810498 RECONCILED	10/31/2024	1,672.65
50423	192040 ACCOUNTS_PAYA 10/15/2024 BLE	GEM CITY BEHAVIORAL SOLUTIONS, LLC	810499 RECONCILED	10/31/2024	5,000.00
50472	192041 ACCOUNTS_PAYA 10/15/2024 BLE	JACQUELINE	810517 RECONCILED	10/31/2024	724.24

Reference Number Ch	eck Number Type Date	Name	Vendor # Status	Reconcile Date Void Date	e Amount
50354	192042 ACCOUNTS_PAYA 10/15/2024 BLE	BULL'S EYE BRANDS, INC	810577 RECONCILED	10/31/2024	\$ 3,072.55
50321	192043 ACCOUNTS_PAYA 10/15/2024 BLE	ATLANTIC FOODS CORP	810578 RECONCILED	10/31/2024	5,796.85
50359	192044 ACCOUNTS_PAYA 10/15/2024 BLE	HUBERT COMPANY, LLC	810579 RECONCILED	10/31/2024	842.91
50456	192045 ACCOUNTS_PAYA 10/15/2024 BLE	JOSE GARCIA	810590 RECONCILED	10/31/2024	740.56
50361	192046 ACCOUNTS_PAYA 10/15/2024 BLE	ALTAFIBER	810592 RECONCILED	10/31/2024	1,975.59
50474	192047 ACCOUNTS_PAYA 10/15/2024 BLE	TOUCHMATH ACQUISITION LLC	810620 OUTSTANDING		1,000.00
50428	192048 ACCOUNTS_PAYA 10/15/2024 BLE	AMERICAN SCAFFOLDING, INC	810623 RECONCILED	10/31/2024	11,888.47
50373	192049 ACCOUNTS_PAYA 10/15/2024 BLE	PARTY PLEASERS SERVICES	810628 RECONCILED	10/31/2024	1,965.00
50399	192050 ACCOUNTS_PAYA 10/15/2024 BLE	CALEB PATTON	810632 RECONCILED	10/31/2024	750.00
50389	192051 ACCOUNTS_PAYA 10/15/2024 BLE	VALLEY JANITOR SUPPLY	810633 RECONCILED	10/31/2024	47,982.80
50407	192052 ACCOUNTS_PAYA 10/15/2024 BLE	NATALIE CHANCE	810635 RECONCILED	10/31/2024	750.00
50411	192053 ACCOUNTS_PAYA 10/15/2024 BLE	ELIZABETH DEUER	810638 RECONCILED	10/31/2024	83.46
50391	192054 ACCOUNTS_PAYA 10/15/2024 BLE	G & J PEPSI-COLA BOTTLING	810647 OUTSTANDING		2,894.35
50256	192055 REFUND 10/11/2024	HOLLY CUMMINGS	810652 OUTSTANDING		100.00
50418	192056 ACCOUNTS_PAYA 10/15/2024 BLE	AUDREY McCLURE	810654 OUTSTANDING		150.47
50274	192057 ACCOUNTS_PAYA 10/15/2024 BLE	STAY OTHER	810671 RECONCILED	10/31/2024	2,030.00
50372	192058 ACCOUNTS_PAYA 10/15/2024 BLE	BROOKE WOJCIK	810672 RECONCILED	10/31/2024	2,100.00
50408	192059 ACCOUNTS_PAYA 10/15/2024 BLE	TEACHING CHANNEL INC	810682 RECONCILED	10/31/2024	2,565.00
50464	192060 ACCOUNTS_PAYA 10/15/2024 BLE	CHERYL ZOTTER	810683 OUTSTANDING		268.61
50459	192061 ACCOUNTS_PAYA 10/15/2024 BLE	CHERI FECHER	810688 RECONCILED	10/31/2024	85.00
50295	192062 ACCOUNTS_PAYA 10/15/2024 BLE	BRENDEN MALLOY	810691 RECONCILED	10/31/2024	835.00
50434	192063 ACCOUNTS_PAYA 10/15/2024 BLE	LAUREN MILLER	810692 RECONCILED	10/31/2024	1,000.00
50374	192064 ACCOUNTS_PAYA 10/15/2024 BLE	KRYTERION INC	810693 OUTSTANDING		205.00

Reference Number Check	x Number Type Date	Name	Vendor # Status	Reconcile Date Void Date	Amount
50368	192065 ACCOUNTS_PAYA 10/15/2024 BLE	NEWPATH CHILD & FAMILY SOLUTIONS	810695 OUTSTANDING		\$ 228.74
50276	192066 ACCOUNTS_PAYA 10/15/2024 BLE		810696 RECONCILED	10/31/2024	18.94
50316	192067 ACCOUNTS_PAYA 10/15/2024 BLE	MID EAST PERFORMANCE ASSOCIATION	810697 RECONCILED	10/31/2024	2,100.00
50469	192068 ACCOUNTS_PAYA 10/15/2024 BLE		810698 RECONCILED	10/31/2024	11.22
50479	192069 ACCOUNTS_PAYA 10/22/2024 BLE	TREASURER, STATE OF OHIO	150117 OUTSTANDING		300.00
50491	192070 ACCOUNTS_PAYA 10/24/2024 BLE	BSN SPORTS , LLC	20920 RECONCILED	10/31/2024	3,596.00
50507	192071 ACCOUNTS_PAYA 10/24/2024 BLE	CDW GOVERNMENT INC.	30015 OUTSTANDING		1,120.87
50516	192072 ACCOUNTS_PAYA 10/24/2024 BLE		30810 RECONCILED	10/31/2024	131.46
50514	192073 ACCOUNTS_PAYA 10/24/2024 BLE	THE CITY OF LEBANON	30841 RECONCILED	10/31/2024	1,365.00
50509	192074 ACCOUNTS_PAYA 10/24/2024 BLE	COUNTRYSIDE YMCA	31487 RECONCILED	10/31/2024	2,862.00
50527	192075 ACCOUNTS_PAYA 10/24/2024 BLE		60003 OUTSTANDING		2,600.00
50485	192076 ACCOUNTS_PAYA 10/24/2024 BLE		70449 RECONCILED	10/31/2024	23,059.74
50496	192077 ACCOUNTS_PAYA 10/24/2024 BLE	GRALER; MARK	70530 RECONCILED	10/31/2024	20.00
50525	192078 ACCOUNTS_PAYA 10/24/2024 BLE	HAMILTON COUNTY ESC	80138 RECONCILED	10/31/2024	129.00
50494	192079 ACCOUNTS_PAYA 10/24/2024 BLE	SOUTHWEST LOCAL SD	80285 OUTSTANDING		270.00
50484	192080 ACCOUNTS_PAYA 10/24/2024 BLE	HOBART SERVICE	80813 RECONCILED	10/31/2024	552.00
50511	192081 ACCOUNTS_PAYA 10/24/2024 BLE	HOME DEPOT CREDIT SERVICES	80907 OUTSTANDING		88.87
50537	192082 ACCOUNTS_PAYA 10/24/2024 BLE	HYATT REGENCY	81250 OUTSTANDING		970.00
50508	192083 ACCOUNTS_PAYA 10/24/2024 BLE	KOCH REFRIGERATION CO.	110442 RECONCILED	10/31/2024	491.34
50502	192084 ACCOUNTS_PAYA 10/24/2024 BLE		110545 RECONCILED	10/31/2024	79.43
50545	192085 ACCOUNTS_PAYA 10/24/2024 BLE	KURTZ BROS. INC.	110570 RECONCILED	10/31/2024	45.12

Reference Number Che	ck Number Type	Date	Name	Vendor # Status	Reconcile Date Void	Date Amount
50523	192086 ACCOUNTS_PAYA BLE	10/24/2024	KOI AUTO PARTS	120430 OUTSTANDING		\$ 139.98
50504	192087 ACCOUNTS_PAYA BLE	10/24/2024	LOWE'S	121095 RECONCILED	10/31/2024	37.18
50529	192088 ACCOUNTS_PAYA BLE	10/24/2024	OMEA DISTRICT 13	150435 OUTSTANDING		840.00
50538	192089 ACCOUNTS_PAYA BLE	10/24/2024	PICKREL BROS. INC.	160350 RECONCILED	10/31/2024	498.77
50532	192090 ACCOUNTS_PAYA BLE	10/24/2024	SCHOLASTIC INC.	190290 RECONCILED	10/31/2024	404.00
50495	192091 ACCOUNTS_PAYA BLE	10/24/2024	SOUTHWEST GOLF RANCH	191355 OUTSTANDING		525.00
50499	192092 ACCOUNTS_PAYA BLE	10/24/2024	THOMAS; BETSY N.	200190 OUTSTANDING		84.94
50513	192093 ACCOUNTS_PAYA BLE	10/24/2024	TROPHY AWARDS	200559 RECONCILED	10/31/2024	338.17
50493	192094 ACCOUNTS_PAYA BLE	10/24/2024	U.S. POSTAL SERVICE	210270 RECONCILED	10/31/2024	426.00
50487	192095 ACCOUNTS_PAYA BLE	10/24/2024	CAPITAL ONE	220900 OUTSTANDING		907.49
50482	192096 ACCOUNTS_PAYA BLE	10/24/2024	WARREN COUNTY ESC	230196 RECONCILED	10/31/2024	8,375.42
50540	192097 ACCOUNTS_PAYA BLE	10/24/2024	Smith; Sandra	802032 OUTSTANDING		375.73
50510	192098 ACCOUNTS_PAYA BLE	10/24/2024	J.W. PEPPER & SON INC.	802092 RECONCILED	10/31/2024	350.09
50539	192099 ACCOUNTS_PAYA BLE	10/24/2024	JC ENGRAVERS	803346 OUTSTANDING		568.00
50497	192100 ACCOUNTS_PAYA BLE	10/24/2024	KLOSTERMAN BAKING COMPANY	803558 RECONCILED	10/31/2024	1,226.09
50489	192101 ACCOUNTS_PAYA BLE	10/24/2024	W.R. HACKETT, INC.	804035 RECONCILED	10/31/2024	4,370.95
50526	192102 ACCOUNTS_PAYA BLE	10/24/2024	EDUCATIONAL SERVICE CENTER	804135 RECONCILED	10/31/2024	375.00
50534	192103 ACCOUNTS_PAYA BLE	10/24/2024	AWARDS OF EXCELLENCE	804212 OUTSTANDING		96.00
50542	192104 ACCOUNTS_PAYA BLE	10/24/2024	WESTERN BROWN HIGH SCHOOL	804437 RECONCILED	10/31/2024	300.00
50519	192105 ACCOUNTS_PAYA BLE	10/24/2024	HERSHEY CREAMERY COMPANY	804945 RECONCILED	10/31/2024	1,244.16
50524	192106 ACCOUNTS_PAYA BLE	10/24/2024	RUSSELL, RODNEY L.	805268 OUTSTANDING		150.00
50528	192107 ACCOUNTS_PAYA BLE	10/24/2024	EMERGE IT SOLUTIONS	805427 RECONCILED	10/31/2024	877.50
50517	192108 ACCOUNTS_PAYA	10/24/2024	VERIZON	806436 RECONCILED	10/31/2024	1,844.48

Reference Number C	Check Number Type Date	Name	Vendor # Status	Reconcile Date Void Date	Amount
	BLE	WIRELESS			
50535	192109 ACCOUNTS_PAYA 10/24/2024 BLE	GRALER; MARGO	806489 RECONCILED	10/31/2024	\$ 56.79
50531	192110 ACCOUNTS_PAYA 10/24/2024 BLE	FIRST ADVANTAGE TAX	807093 RECONCILED	10/31/2024	240.00
50492	192111 ACCOUNTS_PAYA 10/24/2024 BLE	SUNRISE COOPERATIVE INC.	807482 RECONCILED	10/31/2024	921.26
50521	192112 ACCOUNTS_PAYA 10/24/2024 BLE	BRAKE; JACLYN	807768 OUTSTANDING		20.50
50518	192113 ACCOUNTS_PAYA 10/24/2024 BLE	ACE RADIATOR INC.	808557 RECONCILED	10/31/2024	832.86
50486	192114 ACCOUNTS_PAYA 10/24/2024 BLE	AMAZON CAPITAL SERVICES	808695 OUTSTANDING		2,912.93
50520	192115 ACCOUNTS_PAYA 10/24/2024 BLE	ESTEPP; KRISTINE	808718 RECONCILED	10/31/2024	175.00
50498	192116 ACCOUNTS_PAYA 10/24/2024 BLE	SOUTHERN OHIO PIZZA INC	808724 OUTSTANDING		2,196.00
50503	192117 ACCOUNTS_PAYA 10/24/2024 BLE	REITER DAIRY	809091 RECONCILED	10/31/2024	2,405.91
50512	192118 ACCOUNTS_PAYA 10/24/2024 BLE	SCHOOL SAFETY SOLUTION	809217 RECONCILED	10/31/2024	195.69
50483	192119 ACCOUNTS_PAYA 10/24/2024 BLE	ALCOR SUPPLY COMPANY	809425 RECONCILED	10/31/2024	6,234.80
50541	192120 ACCOUNTS_PAYA 10/24/2024 BLE	NEIGHBORHOOD BRIDGES	809623 OUTSTANDING		225.00
50546	192121 ACCOUNTS_PAYA 10/24/2024 BLE	WORLD FUEL SERVICES INC.	809664 RECONCILED	10/31/2024	21,144.34
50505	192122 ACCOUNTS_PAYA 10/24/2024 BLE	TAULBEE; KIMBERLY	809675 RECONCILED	10/31/2024	100.00
50536	192123 ACCOUNTS_PAYA 10/24/2024 BLE	PRODIGY BUILDING SOLUTIONS LLC	809773 RECONCILED	10/31/2024	400,000.00
50490	192124 ACCOUNTS_PAYA 10/24/2024 BLE	LCSEA	810016 OUTSTANDING		787.84
50533	192125 ACCOUNTS_PAYA 10/24/2024 BLE	HEATHER FRANKS	810054 OUTSTANDING		6.47
50500	192126 ACCOUNTS_PAYA 10/24/2024 BLE	BEABLE EDUCATION INC	810287 OUTSTANDING		3,100.00
50515	192127 ACCOUNTS_PAYA 10/24/2024 BLE	TIRE DISCOUNTERS	810513 RECONCILED	10/31/2024	584.56
50530	192128 ACCOUNTS_PAYA 10/24/2024 BLE	BULL'S EYE BRANDS, INC	810577 RECONCILED	10/31/2024	2,874.60
50506	192129 ACCOUNTS_PAYA 10/24/2024 BLE	BBC DISTRIBUTING LLC	810597 RECONCILED	10/31/2024	50,236.28
50488	192130 ACCOUNTS_PAYA 10/24/2024	G & J PEPSI-COLA	810647 OUTSTANDING		764.45

Reference Number	Check Number Type Date	Name	Vendor # Status	Reconcile Date V	oid Date Amount
	BLE	BOTTLING			
50544	192131 ACCOUNTS_PAYA 10/24/2024 BLE	NEWLIFE INDUSTRIES INC	810656 OUTSTANDING		\$ 244.40
50522	192132 ACCOUNTS_PAYA 10/24/2024 BLE	COOPER VALLONE	810673 RECONCILED	10/31/2024	56.70
50543	192133 ACCOUNTS_PAYA 10/24/2024 BLE	JULIA FENNEN	810681 RECONCILED	10/31/2024	7.96
50574	192134 ACCOUNTS_PAYA 10/30/2024 BLE	BUCKEYE POWER SALES CO. INC.	20934 OUTSTANDING		360.41
50556	192135 ACCOUNTS_PAYA 10/30/2024 BLE	BUTLER; SCOTT	21137 RECONCILED	10/31/2024	175.04
50575	192136 ACCOUNTS_PAYA 10/30/2024 BLE	CDW GOVERNMENT INC.	30015 OUTSTANDING		422.56
50552	192137 ACCOUNTS_PAYA 10/30/2024 BLE	DUKE ENERGY PAYMENT PROCESSING	30760 OUTSTANDING		1,970.72
50581	192138 ACCOUNTS_PAYA 10/30/2024 BLE	DELL MARKETING L.P.	40323 OUTSTANDING		1,783.57
50584	192139 ACCOUNTS_PAYA 10/30/2024 BLE	U.S. BANK	50555 OUTSTANDING		766.08
50633	192140 ACCOUNTS_PAYA 10/30/2024 BLE	GRALER; MARK	70530 OUTSTANDING		27.24
50602	192141 ACCOUNTS_PAYA 10/30/2024 BLE	HAHN; RACHEL	80000 OUTSTANDING		100.58
50555	192142 ACCOUNTS_PAYA 10/30/2024 BLE	HAMILTON COUNTY ESC	80138 OUTSTANDING		970.00
50599	192143 ACCOUNTS_PAYA 10/30/2024 BLE	HOME DEPOT CREDIT SERVICES	80907 OUTSTANDING		407.67
50570	192144 ACCOUNTS_PAYA 10/30/2024 BLE	KROGER CO.	110545 OUTSTANDING		90.94
50595	192145 ACCOUNTS_PAYA 10/30/2024 BLE	LEBANON ELECTRIC SUPPLY INC.	120490 OUTSTANDING		350.72
50583	192146 ACCOUNTS_PAYA 10/30/2024 BLE	COLEMAN; JENNIFER	121078 OUTSTANDING		26.06
50582	192147 ACCOUNTS_PAYA 10/30/2024 BLE	ALLIED SUPPLY COMPANY	130350 OUTSTANDING		40.00
50588	192148 ACCOUNTS_PAYA 10/30/2024 BLE	MINUTEMAN PRESS	131320 OUTSTANDING		549.36
50563	192149 ACCOUNTS_PAYA 10/30/2024 BLE	MODERN OFFICE METHODS	131480 OUTSTANDING		6,761.55
50557	192150 ACCOUNTS_PAYA 10/30/2024 BLE	MONTGOMERY COUNTY	131520 OUTSTANDING		1,650.00
50612	192151 ACCOUNTS_PAYA 10/30/2024 BLE	PHILLIPS SUPPLY CO.	160320 OUTSTANDING		2,513.22
50590	192152 ACCOUNTS_PAYA 10/30/2024	WORKS	160778 OUTSTANDING		6,246.00

Reference Number Che	ck Number Type Date	Name	Vendor # Status	Reconcile Date Void Date	Amount
	BLE	INTERNATIONAL INC.			
50587	192153 ACCOUNTS_PAYA 10/30/2024 BLE	RYDALCH; JANIS	180840 OUTSTANDING		\$ 64.22
50622	192154 ACCOUNTS_PAYA 10/30/2024 BLE	SCHOOL HEALTH CORPORATION	190388 OUTSTANDING		268.82
50635	192155 ACCOUNTS_PAYA 10/30/2024 BLE	SUPER DUPER PUBLICATIONS	190925 OUTSTANDING		799.80
50619	192156 ACCOUNTS_PAYA 10/30/2024 BLE	STOERMER- ANDERSON INC	191920 OUTSTANDING		4,093.00
50628	192157 ACCOUNTS_PAYA 10/30/2024 BLE	THOMAS; BETSY N.	200190 OUTSTANDING		99.28
50613	192158 ACCOUNTS_PAYA 10/30/2024 BLE	TOWNE PEST CONTROL	200392 OUTSTANDING		375.00
50586	192159 ACCOUNTS_PAYA 10/30/2024 BLE	CAPITAL ONE	220900 OUTSTANDING		351.68
50598	192160 ACCOUNTS_PAYA 10/30/2024 BLE	WARREN COUNTY ESC	230196 OUTSTANDING		874.00
50571	192161 ACCOUNTS_PAYA 10/30/2024 BLE	BUSKIRK; ROBYN	610032 RECONCILED	10/31/2024	29.00
50620	192162 ACCOUNTS_PAYA 10/30/2024 BLE	HENRY SCHEIN INC.	801880 OUTSTANDING		34.72
50572	192163 ACCOUNTS_PAYA 10/30/2024 BLE	J.W. PEPPER & SON INC.	802092 OUTSTANDING		609.44
50560	192164 ACCOUNTS_PAYA 10/30/2024 BLE	BUCKEYE BLEACHER REPAIR, INC.	802617 OUTSTANDING		48,300.00
50609	192165 ACCOUNTS_PAYA 10/30/2024 BLE	WHITSEL, KARRIE	803072 OUTSTANDING		38.82
50606	192166 ACCOUNTS_PAYA 10/30/2024 BLE	TARR, LAUREN	803572 OUTSTANDING		244.04
50594	192167 ACCOUNTS_PAYA 10/30/2024 BLE	HEALTHCARE PROCESS	803575 OUTSTANDING		6,750.00
50578	192168 ACCOUNTS_PAYA 10/30/2024 BLE	HOUGHTON MIFFLIN HARCOURT	804155 OUTSTANDING		77.37
50629	192169 ACCOUNTS_PAYA 10/30/2024 BLE	STAPLES BUSINESS ADVANTAGE	804156 OUTSTANDING		58.22
50559	192170 ACCOUNTS_PAYA 10/30/2024 BLE	Butler, Ray	804589 OUTSTANDING		750.00
50596	192171 ACCOUNTS_PAYA 10/30/2024 BLE	GRAINGER	804685 OUTSTANDING		174.26
50585	192172 ACCOUNTS_PAYA 10/30/2024 BLE	ROTELLO; ALISHA	804961 OUTSTANDING		28.00
50630	192173 ACCOUNTS_PAYA 10/30/2024 BLE	SPECTRA HOLDINGS INC	805367 OUTSTANDING		3,250.00
50597	192174 ACCOUNTS_PAYA 10/30/2024	N2Y	805522 OUTSTANDING		157.76

Reference Number C	check Number Type Date	Name	Vendor # Status	Reconcile Date Void Date Amount
	BLE			
50592	192175 ACCOUNTS_PAYA 10/30/2024 BLE	BOLDEN INSTRUMENT, INC.	805564 OUTSTANDING	\$ 480.00
50579	192176 ACCOUNTS_PAYA 10/30/2024 BLE	NWEA	805566 OUTSTANDING	4,717.50
50626	192177 ACCOUNTS_PAYA 10/30/2024 BLE	MAXIM HEALTHCARE	805953 OUTSTANDING	5,040.00
50553	192178 ACCOUNTS_PAYA 10/30/2024 BLE	WARD'S SCIENCE	805956 OUTSTANDING	161.70
50616	192179 ACCOUNTS_PAYA 10/30/2024 BLE	DINSMORE AND SHOHL LLP	806462 OUTSTANDING	1,100.00
50601	192180 ACCOUNTS_PAYA 10/30/2024 BLE	CTL CORPORATION	806880 OUTSTANDING	1,890.44
50634	192181 ACCOUNTS_PAYA 10/30/2024 BLE	GIBSON; CHERIE	806928 OUTSTANDING	254.63
50632	192182 ACCOUNTS_PAYA 10/30/2024 BLE	WOOD, CASEY	806931 OUTSTANDING	34.74
50624	192183 ACCOUNTS_PAYA 10/30/2024 BLE	TIFFANY MARTIN	807350 OUTSTANDING	37.71
50580	192184 ACCOUNTS_PAYA 10/30/2024 BLE	HAUER MUSIC	807434 OUTSTANDING	568.00
50554	192185 ACCOUNTS_PAYA 10/30/2024 BLE	FLOWERS FROM THE RAFTERS	807735 OUTSTANDING	100.00
50565	192186 ACCOUNTS_PAYA 10/30/2024 BLE	BUGHER, PATRICIA	807828 OUTSTANDING	131.49
50576	192187 ACCOUNTS_PAYA 10/30/2024 BLE	BOOKPAL LLC	807846 OUTSTANDING	2,085.50
50562	192188 ACCOUNTS_PAYA 10/30/2024 BLE	A BOOK COMPANY, LLC	807922 OUTSTANDING	255.94
50608	192189 ACCOUNTS_PAYA 10/30/2024 BLE	EAST MAIN PRODUCTIONS	808122 OUTSTANDING	1,016.50
50573	192190 ACCOUNTS_PAYA 10/30/2024 BLE	DEBRA-KUEMPEL	808405 OUTSTANDING	598.40
50550	192191 ACCOUNTS_PAYA 10/30/2024 BLE	AMAZON CAPITAL SERVICES	808695 OUTSTANDING	5,572.93
50567	192192 ACCOUNTS_PAYA 10/30/2024 BLE	KEITH PANTLING	809109 OUTSTANDING	267.22
50551	192193 ACCOUNTS_PAYA 10/30/2024 BLE	AFFORDABLE LANGUAGE SERVICES	809194 OUTSTANDING	530.00
50600	192194 ACCOUNTS_PAYA 10/30/2024 BLE	THE LOCKER ROOM	809440 OUTSTANDING	898.40
50577	192195 ACCOUNTS_PAYA 10/30/2024 BLE	GREAT WOLF LODGE	809644 OUTSTANDING	5,000.00
50566	192196 ACCOUNTS_PAYA 10/30/2024 BLE	MOBILE ED PRODUCTIONS	809659 OUTSTANDING	1,395.00

Reference Number	Check Number Type	Date	Name	Vendor # Status	Reconcile Date Void Date	Amount
			INC.			
50610	192197 ACCOUNTS_PAYA BLE	10/30/2024	WORLD FUEL SERVICES INC.	809664 OUTSTANDING		\$ 21,680.77
50603	192198 ACCOUNTS_PAYA BLE	10/30/2024	INSTITUTE FOR MULTI-SENSORY EDUCATION	809955 OUTSTANDING		125.00
50623	192199 ACCOUNTS_PAYA BLE	10/30/2024	ABI DIGITAL SOLUTIONS	810044 OUTSTANDING		2,555.00
50549	192200 REFUND	10/30/2024	MICHELLE DEATHERAGE	810070 RECONCILED	10/31/2024	125.65
50631	192201 ACCOUNTS_PAYA BLE	10/30/2024	JENNIFER LOESCHE	810123 OUTSTANDING		23.26
50564	192202 ACCOUNTS_PAYA BLE	10/30/2024	JESSICA CLARK	810126 OUTSTANDING		171.72
50605	192203 ACCOUNTS_PAYA BLE	10/30/2024	CP-DBS, LLC	810145 OUTSTANDING		980.00
50569	192204 ACCOUNTS_PAYA BLE	10/30/2024	IGS VENTURES, INC	810167 OUTSTANDING		1,577.30
50621	192205 ACCOUNTS_PAYA BLE	10/30/2024	ELIZABETH ROEHL	810251 OUTSTANDING		46.95
50604	192206 ACCOUNTS_PAYA BLE	10/30/2024	OFFICE 360	810289 OUTSTANDING		181.94
50589	192207 ACCOUNTS_PAYA BLE	10/30/2024	ALEXANDREW JAMES TERWILLEGER	810318 OUTSTANDING		750.00
50558	192208 ACCOUNTS_PAYA BLE	10/30/2024	OUTDOOR ALUMINUM, INC.	810412 OUTSTANDING		59,024.37
50607	192209 ACCOUNTS_PAYA BLE	10/30/2024	FRANK ALEXANDER VANSKOYCK III	810414 OUTSTANDING		750.00
50618	192210 ACCOUNTS_PAYA BLE	10/30/2024	AMY UECKER	810457 OUTSTANDING		304.18
50614	192211 ACCOUNTS_PAYA BLE	10/30/2024	WINSTEL CONTROLS INC	810463 OUTSTANDING		791.27
50611	192212 ACCOUNTS_PAYA BLE	10/30/2024	HENDERSON TURF COMMERCIAL SOD AND SEED	810627 OUTSTANDING		6,628.91
50591	192213 ACCOUNTS_PAYA BLE	10/30/2024	VALLEY JANITOR SUPPLY	810633 OUTSTANDING		8,477.20
50561	192214 ACCOUNTS_PAYA BLE	10/30/2024	NATALIE CHANCE	810635 OUTSTANDING		125.00
50617	192215 ACCOUNTS_PAYA BLE	10/30/2024	ELIZABETH DEUER	810638 OUTSTANDING		126.96
50615	192216 ACCOUNTS_PAYA BLE	10/30/2024	WILLIAM REPEDE	810646 OUTSTANDING		925.00
50548	192217 REFUND	10/30/2024	MELISSA EVANS	810653 OUTSTANDING		10.60

Reference Number Che	ck Number Type Date	Name	Vendor # Status	Reconcile Date Void Date Amount
50627	192218 ACCOUNTS_PAYA 10/30/2024 BLE	JULIA FENNEN	810681 OUTSTANDING	\$ 106.00
50625	192219 ACCOUNTS_PAYA 10/30/2024 BLE	HARTMAN PUBLISHING INC	810684 OUTSTANDING	725.37
50593	192220 ACCOUNTS_PAYA 10/30/2024 BLE		810696 OUTSTANDING	49.95
50568	192221 ACCOUNTS_PAYA 10/30/2024 BLE	KETTERING FAIRMONT	810702 OUTSTANDING	660.00
50725	192222 ACCOUNTS_PAYA 10/31/2024 BLE		20453 OUTSTANDING	664.00
50696	192223 ACCOUNTS_PAYA 10/31/2024 BLE	BLICK ART MATERIALS	20520 OUTSTANDING	219.80
50684	192224 ACCOUNTS_PAYA 10/31/2024 BLE	BSN SPORTS , LLC	20920 OUTSTANDING	3,642.19
50655	192225 ACCOUNTS_PAYA 10/31/2024 BLE		30015 OUTSTANDING	1,901.75
50656	192226 ACCOUNTS_PAYA 10/31/2024 BLE		30048 OUTSTANDING	54.94
50742	192227 ACCOUNTS_PAYA 10/31/2024 BLE		30470 OUTSTANDING	13.05
50731	192228 ACCOUNTS_PAYA 10/31/2024 BLE		31760 OUTSTANDING	82.47
50702	192229 ACCOUNTS_PAYA 10/31/2024 BLE		40055 OUTSTANDING	24.40
50662	192230 ACCOUNTS_PAYA 10/31/2024 BLE	U.S. BANK	50555 OUTSTANDING	1,514.14
50654	192231 ACCOUNTS_PAYA 10/31/2024 BLE	GORDON FOOD SERVICE	70449 OUTSTANDING	14,902.28
50740	192232 ACCOUNTS_PAYA 10/31/2024 BLE		80055 OUTSTANDING	28.40
50692	192233 ACCOUNTS_PAYA 10/31/2024 BLE		80813 OUTSTANDING	809.28
50652	192234 ACCOUNTS_PAYA 10/31/2024 BLE	HOME DEPOT CREDIT SERVICES	80907 OUTSTANDING	865.74
50683	192235 ACCOUNTS_PAYA 10/31/2024 BLE		110545 OUTSTANDING	249.33
50707	192236 ACCOUNTS_PAYA 10/31/2024 BLE	KOI AUTO PARTS	120430 OUTSTANDING	56.55
50675	192237 ACCOUNTS_PAYA 10/31/2024 BLE	LEBANON ELECTRIC SUPPLY INC.	120490 OUTSTANDING	28,352.13
50701	192238 ACCOUNTS_PAYA 10/31/2024 BLE		120630 OUTSTANDING	4,000.00
50663	192239 ACCOUNTS_PAYA 10/31/2024 BLE		130074 OUTSTANDING	113.16

Reference Number Ch	eck Number Type Date	Name	Vendor # Status	Reconcile Date Void Date Amount
50676	192240 ACCOUNTS_PAYA 10/31/2024 BLE	MCHENRY; SHERI	130745 OUTSTANDING	\$ 86.16
50735	192241 ACCOUNTS_PAYA 10/31/2024 BLE	MILLS; KAREN	131296 OUTSTANDING	58.89
50733	192242 ACCOUNTS_PAYA 10/31/2024 BLE	MONTGOMERY COUNTY	131520 OUTSTANDING	550.00
50711	192243 ACCOUNTS_PAYA 10/31/2024 BLE	PRIEST; KATHLEEN	160659 OUTSTANDING	36.10
50709	192244 ACCOUNTS_PAYA 10/31/2024 BLE	ELEMENTS IV INTERIORS	190280 OUTSTANDING	1,863.65
50721	192245 ACCOUNTS_PAYA 10/31/2024 BLE	GREENE; CASEY	190500 OUTSTANDING	252.85
50704	192246 ACCOUNTS_PAYA 10/31/2024 BLE	TOWNE PEST CONTROL	200392 OUTSTANDING	320.00
50730	192247 ACCOUNTS_PAYA 10/31/2024 BLE	TROPHY AWARDS	200559 OUTSTANDING	224.69
50664	192248 ACCOUNTS_PAYA 10/31/2024 BLE	CAPITAL ONE	220900 OUTSTANDING	245.33
50715	192249 ACCOUNTS_PAYA 10/31/2024 BLE	WALT LUTI TIRE INC.	230070 OUTSTANDING	33.75
50729	192250 ACCOUNTS_PAYA 10/31/2024 BLE	BUSKIRK; ROBYN	610032 OUTSTANDING	178.33
50743	192251 ACCOUNTS_PAYA 10/31/2024 BLE	CALVERT; HEIDI	801868 OUTSTANDING	18.71
50678	192252 ACCOUNTS_PAYA 10/31/2024 BLE	PRO-ED INC.	801957 OUTSTANDING	762.30
50694	192253 ACCOUNTS_PAYA 10/31/2024 BLE	Ace Hardware W.C.	802545 OUTSTANDING	24.91
50674	192254 ACCOUNTS_PAYA 10/31/2024 BLE	ECONOMICS CENTER	802901 OUTSTANDING	760.00
50679	192255 ACCOUNTS_PAYA 10/31/2024 BLE	KLOSTERMAN BAKING COMPANY	803558 OUTSTANDING	1,546.49
50695	192256 ACCOUNTS_PAYA 10/31/2024 BLE	TARR, LAUREN	803572 OUTSTANDING	88.00
50727	192257 ACCOUNTS_PAYA 10/31/2024 BLE	JS LANGUAGES LLC	803721 OUTSTANDING	212.04
50649	192258 ACCOUNTS_PAYA 10/31/2024 BLE	W.R. HACKETT, INC.	804035 OUTSTANDING	4,102.05
50677	192259 ACCOUNTS_PAYA 10/31/2024 BLE	EDUCATIONAL SERVICE CENTER	804135 OUTSTANDING	750.00
50710	192260 ACCOUNTS_PAYA 10/31/2024 BLE	PETROCHOICE OHIO	804199 OUTSTANDING	2,347.14
50744	192261 ACCOUNTS_PAYA 10/31/2024 BLE	CORNELL STUDIO SUPPLY	804844 OUTSTANDING	796.67
50698	192262 ACCOUNTS_PAYA 10/31/2024 BLE	HERSHEY CREAMERY COMPANY	804945 OUTSTANDING	295.20

Reference Number C	check Number Type	Date	Name	Vendor # Status	Reconcile Date Void Date Amount
50726	192263 ACCOUNTS_PAYA 1 BLE	0/31/2024	ROTELLO; ALISHA	804961 OUTSTANDING	\$ 15.75
50714	192264 ACCOUNTS_PAYA 1 BLE	0/31/2024	LINEHAUL HEAVY DUTY LLC	805272 OUTSTANDING	231.31
50690	192265 ACCOUNTS_PAYA 1 BLE	.0/31/2024	INTERSTATE BILLING SERVICE INC	805667 OUTSTANDING	1,075.30
50691	192266 ACCOUNTS_PAYA 1 BLE	0/31/2024	LEGEND WEB WORKS LLC	806464 OUTSTANDING	2,679.28
50732	192267 ACCOUNTS_PAYA 1 BLE	0/31/2024	NYE; TARA	806488 OUTSTANDING	119.59
50672	192268 ACCOUNTS_PAYA 1 BLE	0/31/2024	FRANK; ANNA	806490 OUTSTANDING	1,048.20
50651	192269 ACCOUNTS_PAYA 1 BLE	0/31/2024	HODGES; KRISTEN	806523 OUTSTANDING	78.28
50718	192270 ACCOUNTS_PAYA 1 BLE	0/31/2024	REBER, KIM	806648 OUTSTANDING	69.23
50736	192271 ACCOUNTS_PAYA 1 BLE	.0/31/2024	WOOD, CASEY	806931 OUTSTANDING	14.20
50659	192272 ACCOUNTS_PAYA 1 BLE	.0/31/2024	COLLINS, THOMAS (TJ)	806959 OUTSTANDING	175.00
50687	192273 ACCOUNTS_PAYA 1 BLE	.0/31/2024	BOSDELL: EMILY	807346 OUTSTANDING	59.65
50681	192274 ACCOUNTS_PAYA 1 BLE	0/31/2024	WOMACK, CARISSA	807394 OUTSTANDING	15.76
50665	192275 ACCOUNTS_PAYA 1 BLE	0/31/2024	HESTER; SARAH	807427 OUTSTANDING	59.31
50708	192276 ACCOUNTS_PAYA 1 BLE	.0/31/2024	MCHALE, ERYN	807451 OUTSTANDING	124.09
50724	192277 ACCOUNTS_PAYA 1 BLE	.0/31/2024	BERGMAN, SAMANTHA	807517 OUTSTANDING	300.00
50647	192278 REFUND 1	.0/31/2024	LONGWORTH, SHAWNA	807583 OUTSTANDING	56.30
50706	192279 ACCOUNTS_PAYA 1 BLE	.0/31/2024	BEST DRIVE LLC	807700 OUTSTANDING	1,731.00
50741	192280 ACCOUNTS_PAYA 1 BLE	0/31/2024	CHANGEPOINT LEARNING LLC	807721 OUTSTANDING	6,600.00
50693	192281 ACCOUNTS_PAYA 1 BLE	0/31/2024	WARREN COUNTY PARK DIST*	807730 OUTSTANDING	90.00
50739	192282 ACCOUNTS_PAYA 1 BLE	0/31/2024	CUMMINS INC.	808169 OUTSTANDING	9,400.68
50700	192283 ACCOUNTS_PAYA 1 BLE	0/31/2024	OHIO CAT	808222 OUTSTANDING	77.88
50689	192284 ACCOUNTS_PAYA 1 BLE	0/31/2024	COSN - THE CONSORTIUM	808303 OUTSTANDING	995.00
50723	192285 ACCOUNTS_PAYA 1 BLE	0/31/2024	DEBRA-KUEMPEL	808405 OUTSTANDING	1,140.88

Reference Number	Check Number Type	Date Name	Vendor # Status	Reconcile Date Void Date Amount
50688	192286 ACCOUNTS_PAYA 10/3 BLE	I/2024 SOUTHEASTERN EQUIPMENT CO. INC		\$ 706.26
50648	192287 ACCOUNTS_PAYA 10/3 BLE		808521 OUTSTANDING	202.56
50719	192288 ACCOUNTS_PAYA 10/3 BLE	1/2024 COMMERCIAL PARTS & SERVICE	808635 OUTSTANDING	443.73
50658	192289 ACCOUNTS_PAYA 10/3 BLE	1/2024 AMAZON CAPITAL SERVICES	808695 OUTSTANDING	3,045.43
50734	192290 ACCOUNTS_PAYA 10/3 BLE	1/2024 SOUTHERN OHIC PIZZA INC	0 808724 OUTSTANDING	594.00
50716	192291 ACCOUNTS_PAYA 10/3 BLE	1/2024 MIAMI VALLEY POWER EQUIPMENT	808823 OUTSTANDING	166.10
50657	192292 ACCOUNTS_PAYA 10/3 BLE	1/2024 Buchert; Jamie	808958 OUTSTANDING	71.13
50747	192293 ACCOUNTS_PAYA 10/3 BLE	1/2024 COLLINS; LINDSAY	809110 OUTSTANDING	175.00
50722	192294 ACCOUNTS_PAYA 10/3 BLE		809129 OUTSTANDING	366.00
50717	192295 ACCOUNTS_PAYA 10/3 BLE		809250 OUTSTANDING	6,683.70
50712	192296 ACCOUNTS_PAYA 10/3 BLE	1/2024 SCHOOL SPECIALTY LLC	809420 OUTSTANDING	586.44
50650	192297 ACCOUNTS_PAYA 10/3 BLE	1/2024 ALCOR SUPPLY COMPANY	809425 OUTSTANDING	2,115.50
50671	192298 ACCOUNTS_PAYA 10/3 BLE	1/2024 FORMAL FASHIONS INC.	809627 OUTSTANDING	859.28
50680	192299 ACCOUNTS_PAYA 10/3 BLE	1/2024 FOLLETT CONTENT SOLUTIONS	809666 OUTSTANDING	1,397.37
50728	192300 ACCOUNTS_PAYA 10/3 BLE	1/2024 HADDIX; GINGEF	R 809701 OUTSTANDING	18.00
50745	192301 ACCOUNTS_PAYA 10/3 BLE	1/2024 ROBERT REYNOLDS	809929 OUTSTANDING	187.49
50697	192302 ACCOUNTS_PAYA 10/3 BLE	1/2024 KING; CAELAN	809949 OUTSTANDING	216.85
50746	192303 ACCOUNTS_PAYA 10/3 BLE	1/2024 SONESTA COLUMBUS DOWNTOWN	809984 OUTSTANDING	564.00
50686	192304 ACCOUNTS_PAYA 10/3 BLE	1/2024 OFFICE 360	810289 OUTSTANDING	28.96
50737	192305 ACCOUNTS_PAYA 10/3 BLE	l/2024 JENIFER MOORHEAD	810334 OUTSTANDING	22.80
50670	192306 ACCOUNTS_PAYA 10/3	1/2024 STEPHEN CRAGO	0 810364 OUTSTANDING	810.00

Reference Number	Check Number Type	Date	Name	Vendor # Status	Reconcile Date Void Date	Amount
	BLE					
50644	192307 REFUND	10/31/2024	MEGAN GRIPPA	810425 OUTSTANDING		\$ 327.96
50661	192308 ACCOUNTS_PAYA BLE	10/31/2024	TIRE DISCOUNTERS	810513 OUTSTANDING		128.50
50673	192309 ACCOUNTS_PAYA BLE	10/31/2024	ATLANTIC FOODS CORP	810578 OUTSTANDING		1,697.92
50682	192310 ACCOUNTS_PAYA BLE	10/31/2024	ALTAFIBER	810592 OUTSTANDING		1,903.20
50653	192311 ACCOUNTS_PAYA BLE	10/31/2024	VESTIS SERVICES, LLC	810624 OUTSTANDING		7,530.41
50668	192312 ACCOUNTS_PAYA BLE	10/31/2024	ALTAFIBER - 1942943	810626 OUTSTANDING		35.37
50667	192313 ACCOUNTS_PAYA BLE	10/31/2024	MAGIC SCHOOL, INC	810630 OUTSTANDING		2,500.00
50738	192314 ACCOUNTS_PAYA BLE	10/31/2024	ELIZABETH DEUER	810638 OUTSTANDING		77.90
50685	192315 ACCOUNTS_PAYA BLE	10/31/2024	G & J PEPSI-COLA BOTTLING	810647 OUTSTANDING		1,030.65
50669	192316 ACCOUNTS_PAYA BLE	10/31/2024	AUDREY McCLURE	810654 OUTSTANDING		74.89
50703	192317 ACCOUNTS_PAYA BLE	10/31/2024	OHIO ASSOCIATION FOR	810659 OUTSTANDING		610.00
50666	192318 ACCOUNTS_PAYA BLE	10/31/2024	ALEXI FIELDER	810674 OUTSTANDING		12.88
50705	192319 ACCOUNTS_PAYA BLE	10/31/2024	BIG MOUNTAIN LLC	810687 OUTSTANDING		1,575.00
50699	192320 ACCOUNTS_PAYA BLE	10/31/2024	BRENDEN MALLOY	810691 OUTSTANDING		165.00
50720	192321 ACCOUNTS_PAYA BLE	10/31/2024	ANNALE GAUSMANN	810699 OUTSTANDING		43.45
50646	192322 REFUND	10/31/2024	LORI WINKLER	810701 OUTSTANDING		47.80
50660	192323 ACCOUNTS_PAYA BLE	10/31/2024	WINDMILL FARM MARKET	810705 OUTSTANDING		240.00
50645	192324 REFUND	10/31/2024	REBECCA KING	810714 OUTSTANDING		25.00
50748	192325 ACCOUNTS_PAYA BLE	10/31/2024	IXL LEARNING INC	808568 OUTSTANDING		26,640.00
50762	192326 ACCOUNTS_PAYA BLE	10/31/2024	HOME DEPOT CREDIT SERVICES	80907 OUTSTANDING		304.25
50779	192327 ACCOUNTS_PAYA BLE	10/31/2024	NWEA	805566 RECONCILED	10/31/2024	0.00
50636	192331 ACCOUNTS_PAYA BLE	10/2/2024	HOMETOWN TICKETING, INC	810521 RECONCILED	10/31/2024	84.31
50637	192332 ACCOUNTS_PAYA BLE	10/3/2024	HOMETOWN TICKETING, INC	810521 RECONCILED	10/31/2024	25.64
50638	192333 ACCOUNTS_PAYA	10/4/2024	HOMETOWN	810521 RECONCILED	10/31/2024	79.58

Reference Number Che	eck Number Type Date	Name	Vendor # Status	Reconcile Date Void Date	te Amount
	BLE	TICKETING, INC			
50749	192334 ACCOUNTS_PAYA 10/5/2024 BLE	HOMETOWN TICKETING, INC	810521 RECONCILED	10/31/2024	\$ 116.21
50639	192335 ACCOUNTS_PAYA 10/7/2024 BLE	HOMETOWN TICKETING, INC	810521 RECONCILED	10/31/2024	102.86
50640	192336 ACCOUNTS_PAYA 10/8/2024 BLE	HOMETOWN TICKETING, INC	810521 RECONCILED	10/31/2024	1,018.84
50641	192337 ACCOUNTS_PAYA 10/9/2024 BLE	HOMETOWN TICKETING, INC	810521 RECONCILED	10/31/2024	14.54
50642	192338 ACCOUNTS_PAYA 10/10/2024 BLE	HOMETOWN TICKETING, INC	810521 VOID	10/10/2024	86.97
50643	192339 ACCOUNTS_PAYA 10/11/2024	HOMETOWN	810521 RECONCILED	10/31/2024	67.34
50750	BLE 192340 ACCOUNTS_PAYA 10/16/2024	TICKETING, INC HOMETOWN	810521 RECONCILED	10/31/2024	4.23
50752	BLE 192341 ACCOUNTS_PAYA 10/17/2024	TICKETING, INC HOMETOWN	810521 RECONCILED	10/31/2024	114.89
50753	BLE 192342 ACCOUNTS_PAYA 10/18/2024	TICKETING, INC HOMETOWN	810521 RECONCILED	10/31/2024	26.89
50754	BLE 192343 ACCOUNTS_PAYA 10/21/2024	TICKETING, INC HOMETOWN	810521 RECONCILED	10/31/2024	42.73
50755	BLE 192344 ACCOUNTS_PAYA 10/22/2024	TICKETING, INC HOMETOWN	810521 RECONCILED	10/31/2024	631.71
50756	BLE 192345 ACCOUNTS_PAYA 10/24/2024	TICKETING, INC HOMETOWN	810521 RECONCILED	10/31/2024	13.85
50757	BLE 192346 ACCOUNTS_PAYA 10/25/2024	TICKETING, INC HOMETOWN	810521 RECONCILED	10/31/2024	5.94
50758	BLE 192347 ACCOUNTS_PAYA 10/28/2024	TICKETING, INC HOMETOWN	810521 RECONCILED	10/31/2024	16.50
50759	BLE 192348 ACCOUNTS PAYA 10/29/2024	TICKETING, INC HOMETOWN	810521 RECONCILED	10/31/2024	4.16
	BLE	TICKETING, INC			
50760	192349 ACCOUNTS_PAYA 10/30/2024 BLE	HOMETOWN TICKETING, INC	810521 RECONCILED	10/31/2024	31.37
50761	192350 ACCOUNTS_PAYA 10/31/2024 BLE	HOMETOWN TICKETING, INC	810521 RECONCILED	10/31/2024	4.18
50772	192351 ACCOUNTS_PAYA 10/31/2024 BLE	STATE TEACHERS RETIREMENT SYS	901022 RECONCILED	10/31/2024	15,414.56
50767	192352 ACCOUNTS_PAYA 10/31/2024 BLE	STATE TEACHERS RETIREMENT SYS	901022 RECONCILED	10/31/2024	183,410.00
50764	192353 ACCOUNTS_PAYA 10/31/2024 BLE	STATE TEACHERS RETIREMENT SYS	901022 RECONCILED	10/31/2024	183,410.00
50769	192354 ACCOUNTS_PAYA 10/31/2024 BLE	STATE TEACHERS RETIREMENT SYS	901022 RECONCILED	10/31/2024	15,414.56
50774	192355 ACCOUNTS_PAYA 10/31/2024 BLE	SCHOOL EMPLOYEES RETIREMENT	901030 RECONCILED	10/31/2024	2,802.40
50766	192356 ACCOUNTS_PAYA 10/31/2024	SCHOOL	901030 RECONCILED	10/31/2024	76,677.00

Reference Number	Check Number Type Da	te Name	Vendor # Status	Reconcile Date	Void Date Amount
	BLE	EMPLOYEES RETIREMENT			
50776	192357 ACCOUNTS_PAYA 10/31/20 BLE	024 SCHOOL EMPLOYEES RETIREMENT	901030 RECONCILED	10/31/2024	\$ 2,802.40
50768	192358 ACCOUNTS_PAYA 10/31/20 BLE		901030 RECONCILED	10/31/2024	76,677.00
50713	192359 ACCOUNTS_PAYA 10/31/20 BLE		901035 RECONCILED	10/31/2024	352.32
50477	192360 ACCOUNTS_PAYA 10/15/20 BLE		901040 RECONCILED	10/31/2024	798.94
50547	192361 ACCOUNTS_PAYA 10/24/20 BLE	024 LEBANON CITY SCHOOLS	901040 RECONCILED	10/31/2024	951.21
50765	192362 ACCOUNTS_PAYA 10/31/20 BLE)24 LCSD PAYROLL/MEDICA RE	901041 RECONCILED	10/31/2024	24,657.55
50771	192363 ACCOUNTS_PAYA 10/31/20 BLE		901041 RECONCILED	10/31/2024	24,661.01
50773	192364 ACCOUNTS_PAYA 10/31/20 BLE		901041 RECONCILED	10/31/2024	32.97
50778	192365 ACCOUNTS_PAYA 10/31/20 BLE		901055 RECONCILED	10/31/2024	1,333.56
50777	192366 ACCOUNTS_PAYA 10/31/20 BLE		901055 RECONCILED	10/31/2024	1,333.55
50775	192367 ACCOUNTS_PAYA 10/31/20 BLE	D24 TUITION	901090 RECONCILED	10/31/2024	26,488.01
50770	192368 ACCOUNTS_PAYA 10/31/20 BLE	D24 TUITION	901090 RECONCILED	10/31/2024	21,411.93
50501	192369 ACCOUNTS_PAYA 10/24/20 BLE	US BANK	901095 RECONCILED	10/31/2024	1,768,575.00
50751	192370 ACCOUNTS_PAYA 10/16/20 BLE	024 BUSINESSOLVER. COM, INC.	901106 RECONCILED	10/31/2024	0.81
50785	192371 ACCOUNTS_PAYA 10/31/20 BLE	024 DRAGONFLY ATHLETICS, LLC	810300 RECONCILED	10/31/2024	6,438.50
50784	192372 ACCOUNTS_PAYA 10/31/20 BLE		810514 RECONCILED	10/31/2024	303.77
50783	192373 ACCOUNTS_PAYA 10/31/20 BLE		810514 RECONCILED	10/31/2024	11.81
50787	192374 ACCOUNTS_PAYA 10/31/20 BLE		810521 RECONCILED	10/31/2024	1.64
50788	192375 ACCOUNTS_PAYA 10/31/20 BLE		810521 RECONCILED	10/31/2024	28.41
50780	192376 ACCOUNTS_PAYA 10/31/20		900005 RECONCILED	10/31/2024	728,017.13

Disbursement Summary Report

Reference Number	Check Number	Туре	Date	Name	Vendor #	Status	Reconcile Date	Void Date	Amount
		BLE		Insurance Consortium					
50782	192377	ACCOUNTS_PAYA BLE	10/31/2024	METLIFE	9000081	RECONCILED	10/31/2024		\$ 36,127.48
50781	192378	ACCOUNTS_PAYA BLE	10/31/2024	RELIASTAR LIFE INSURANCE CO.	9057151	RECONCILED	10/31/2024		2,061.57
50786	192379	ACCOUNTS_PAYA BLE	10/31/2024	CHARD SNYDER & ASSOCIATES	9057191	RECONCILED	10/31/2024		333.35
50790	192381	ACCOUNTS_PAYA BLE	10/31/2024	RUMPKE OF OHIO INC.	804873 (OUTSTANDING			0.00
Grand Total									\$ 5,426,244.19

25 of 25

Lebanon City School District Bank Reconciliation October 31, 2024

4

BANK & INVESTMENT ACCOUNTS

LCNB Operating Account - Current Balance			
		\$	9,198,318.44
Change Funds			60.00
Dragonfly - Ending Balance			32,448.50
STAR Ohio - General (33648)			11,216,863.78
STAR Ohio - Expendable Scholarships (68988)			172,307.79
STAR Ohio - Nonexpendable Scholarships (68979)			131,888.78
STAR Ohio - Construction Retainage (76921)			2,592.53
			45,208.07
STAR Ohio - Retainage (76887)			2,415,102.72
Red Tree/US Bank Investment Fund			18,727,956.94
Huntington - HCS Investment Fund 020103 (NetXInvestor)			4,779,292.53
Huntington ICS Demand Deposit Investment Fund - 0242 Huntington Economy Checking - 0242			25,877.52
	TOTAL	\$	46,747,917.60
OUTSTANDING OUECVS			
OUTSTANDING CHECKS O/S Checks - LCNB Operating		5	(567,574.99)
BANK ADJUSTMENTS		.:	
Pay K-12 Fraudulent Deposits & Subsequent Chargebacks w/ fees			2,689.87
Interest to be Transferred to Operating Acct from LCNB Payroll Acc	t	÷.	3.81
Medicare correction not right - Paid less than posted in USAS			(34.16)
Transfer Corporate Analysis Charge from Operating to Payroll Acct			(60.40)
Receipt #128926 - Posted to USAS, but not deposited at bank			781.68
	ADJUSTED BANK BALANCE	\$	46,183,723.41
BOOK BALANCE			
Cash Summary Report - Fund Balance		\$	46,323,070.96
Cash Summary Report - I and Balance		Ψ	10,025,070.90
ADJUSTMENTS TO BOOK			
SERS Memo Ck does not match bank withdrawal			(150,780.11)
Reconciling Item - September 2024			1,187.31
Receipt Posted at Bank but not in USAS- 10/30/2024			5,603.60
Receipt Posted at Bank but not in USAS- 10/31/2024			5,379.50
Reconciling Item - October 2024			(737.85)
	ADJUSTED BOOK BALANCE	\$	46,183,723.41
			▼
	ADJUSTED BALANCE	-	•

Lebanon City School District Payroll Reconciliation October 31, 2024

LCNB Payroll Account - Current Balance			
Outstanding Checks			
O/S Checks - LCNB Payroll	(38,638.68)		
Deposits in Transit			
Adjusted Bank Balance	116.79		
Adjustments			
Interest for Current Month - To be transferred to Operating Account - Transferred 9/5/24	(3.81)		
8/20 Regular Pay: Federal Income Tax - Paid more than USPS Item Summary Report	0.06		
8/20 Regular Pay: SERS - Paid more than USPS Item Summary Reports	120.19		
8/20/24 Correction Pay: SERS Payment - Paid in September	109.80		
8/20/24 Voided Pay Correction: SERS Payment - Paid in September	(27.75)		
Sunlife Voluntary Insurances - Deducted more than paid	(236.75)		
Medicare correction not right - Paid less than deducted in USPS	34.16		
Dental deduction made in USPS on employee side	(30.04)		
Sunlife Voluntary Insurances - Deducted more than paid	(42.05)		
Account Analysis Charge Not Transferred from Operating Acct	60.40		
Dental deduction made in USPS on employee side	40.72		
Credit Back Item (10/22)	(141.72)		
A diverse d D -low co			

Adjusted Balance _____

Reconciliation Reviewed By: Karen Ervin

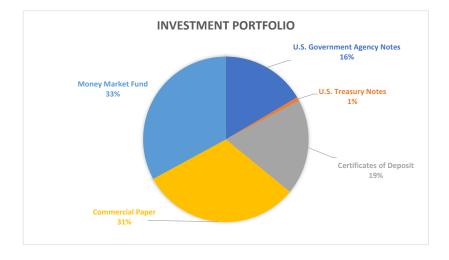
Lebanon City School District Investment Report 10/31/2024

						Yield		
Туре	Issuer	Cost	Coupon Rate	Maturity Date	Purchase Date	to Maturity	Days to Maturity	Market Value
Турс	155001	Cost	Rate	Dute	Dute	Waturity	Waturity	value
U.S. GOVERNMENT AGENCY NOTES								
FHLB Note (3130APQ81)	Red Tree Investments	100,000.00	1.00%	11/8/2024	11/8/2021	1.00%	8	99,928.52
FHLM Note (3134GWZV1)	Red Tree Investments	95,000.00	0.65%	10/22/2025	10/23/2020	0.65%	356	91,624.58
FFCB Note (3133EPBJ3)	Red Tree Investments	99,568.00	4.38%	2/23/2026	2/23/2023	4.53%	480	100,184.55
FHLB Note (3130B2TM7)	Red Tree Investments	100,000.00	4.70%	9/10/2029	9/24/2024	4.70%	1,775	99,625.86
FHLB Note (3130B32S1)	Red Tree Investments	99,500.00	4.00%	10/2/2029	10/9/2024	4.11%	1,797	98,265.54
FHLB Note (3130ALKB9)	Red Tree Investments	90,000.00	1.00%	3/17/2026	3/17/2021	0.95%	502	87,265.39
FHLB Bond (3130ALRR7)	Huntington National Bank	1,000,000.00	1.00%	1/15/2026	10/28/2021	1.07%	441	961,250.00
FHLB Consolidated Bond (3130APJZ9)	Huntington National Bank	1,000,000.00	1.20%	10/28/2026	10/25/2021	1.31%	727	941,260.00
FHLB Consolidated Bond (3130APK38)	Huntington National Bank	1,000,000.00	0.88%	6/27/2025	10/22/2021	0.92%	239	977,270.00
FHLM Bond (3134HANE9)	Huntington National Bank	1,000,000.00	3.50%	9/26/2028	9/24/2024	3.63%	1,426	965,470.00
FHLM Bond (3134HAUF8)	Huntington National Bank	1,247,500.00	4.25%	10/23/2029	10/23/2029	4.31%	1,818	1,233,050.00
U.S. TREASURY NOTES								
US Treasury Note (91282CHQ7)	Red Tree Investments	79,540.62	4.13%	7/31/2028	3/28/2024	4.27%	1,369	79,881.25
US Treasury Note (9128285M8)	Red Tree Investments	117,923.44	3.13%	11/15/2028	10/3/2024	3.58%	1,476	115,368.75
US Treasury Note (91282CJR3)	Red Tree Investments	98,753.91	3.75%	12/31/2028	1/19/2024	4.03%	1,522	98,394.53
US Treasury Note (91282CJR3)	Red Tree Investments	99,531.25	3.75%	12/31/2028	8/12/2024	3.87%	1,522	98,394.53
US Treasury Note (91282CKT7)	Red Tree Investments	114,676.79	4.50%	5/31/2029	5/31/2024	4.56%	1,673	116,630.66
US Treasury Note (91282CEV9)	Red Tree Investments	112,641.60	3.25%	6/30/2029	8/30/2024	3.72%	1,703	110,516.80
US Treasury Note (91282CLC3)	Red Tree Investments	99,366.83	4.00%	7/31/2029	7/31/2024	4.14%	1,734	99,308.59
US Treasury Note (91282CLK5)	Red Tree Investments	109,604.69	3.63%	8/31/2029	9/5/2024	3.70%	1,765	107,482.03
US Treasurer Note (91282CLN9)	Red Tree Investments	99,804.55	3.50%	9/30/2029	9/30/2024	3.54%	1,795	97,101.56
CERTIFICATES OF DEPOSIT								
Certificate of Deposit (15131XFF9)	Red Tree Investments	99,900.00	4.50%	1/31/2025	1/31/2023	4.55%	92	99,934.43
Certificate of Deposit (856285TF8)	Red Tree Investments	247,132.00	1.60%	4/29/2025	4/29/2020	1.67%	180	244,580.70
Certificate of Deposit (02589AF31)	Huntington National Bank	250,000.00	5.00%	9/21/2026	9/15/2023	4.99%	690	254,645.00
Certificate of Deposit (254676AN9)	Huntington National Bank	250,000.00	5.00%	9/21/2026	9/15/2023	4.99%	690	254,645.00
Certificate of Deposit (66476QED6)	Huntington National Bank	250,000.00	5.20%	9/22/2025	9/15/2023	5.20%	326	252,035.00
Certificate of Deposit (8562853P4)	Huntington National Bank	250,000.00	5.25%	9/22/2025	9/15/2023	5.25%	326	252,142.50
Certificate of Deposit (87165H2V1)	Huntington National Bank	250,000.00	5.25%	9/22/2025	9/15/2023	5.25%	326	252,142.50
Money Market (ICS Acct)	Huntington National Bank	4,779,292.53	4.30%	10/31/2024	10/31/2024	4.30%	-	4,779,292.53
COMMERICAL PAPER								
Commerical Paper (06054NRH6)	Red Tree Investments	101,030.01	0.00%	4/17/2025	7/22/2024	5.26%	168	102,754.78
Commerical Paper (62479LST3)	Red Tree Investments	111,032.50	0.00%	4/17/2023 5/27/2025	8/30/2024	4.76%	208	112,018.97
Commercial Paper (638783JTT7)	Red Tree Investments	111,032.30	0.00%	6/27/2025	9/30/2024	4.70%	208	111,599.33
Commercial Paper (11070JTR1)	Huntington National Bank	1,241,141.67	0.00%	6/25/2025	10/21/2024	4.27% N/A	239	1,238,067.51
Commercial Paper (17277AQS9)	Huntington National Bank	1,614,009.69	0.00%	3/26/2025	8/13/2024	N/A N/A	146	1,629,503.06
Commercial Paper (22533TNQ5)	Huntington National Bank	1,734,159.74	0.00%	1/24/2025	4/29/2024	N/A N/A	85	1,780,365.01
Commerical Paper (45685QPJ2)	Huntington National Bank	1,140,776.70	0.00%	2/18/2025	7/17/2024	N/A N/A	110	1,158,628.36
Commercial Paper (55607KNM4)	Huntington National Bank	1,089,541.48	0.00%	1/21/2025	5/20/2024	N/A N/A	82	1,113,161.29
	Takington Pational Dalik	1,007,541.40	0.0070	1,21,2023	5,20,2024		02	1,113,101.27

Commerical Paper (78O15CR95) Commerical Paper (83368YNR4) Commerical Paper (8923AON74)	Huntington National Bank Huntington National Bank Huntington National Bank	1,253,347.62 2,217,383.97 1,928,485.34	0.00% 0.00% 0.00%	4/9/2025 3/21/2025 1/7/2025	7/12/2014 6/27/2024 4/12/2024	N/A N/A N/A	160 141 68	1,274,231.13 2,259,192.32 1,982,395.62
MONEY MARKET FUND								
Money Market (USBMMF)	Red Tree Investments	228,667.28	4.70%	10/31/2024	10/31/2024	4.70%	-	228,667.28
Money Market	Star Ohio General Fund	11,216,863.78	5.04%	10/31/2024	10/31/2024	5.04%	-	11,216,863.78
Money Market	Star Ohio Expendable Trust Scholarships	172,307.79	5.04%	10/31/2024	10/31/2024	5.04%	-	172,307.79
Money Market	Star Ohio Nonexpendable Trust Scholarships	131,888.78	5.04%	10/31/2024	10/31/2024	5.04%	-	131,888.78
Money Market	Star Ohio Retainage	45,208.07	5.04%	10/31/2024	10/31/2024	5.04%	-	45,208.07
Money Market	Star Ohio Construction Retainage	2,592.53	5.04%	10/31/2024	10/31/2024	5.04%	-	2,592.53
Money Market (HCS-020103)	Huntington National Bank	17,146.51	4.40%	10/31/2024	10/31/2024	4.36%	-	17,146.51
Total Portfolio		\$37,496,749						\$37,544,283
Weighted Average Yield and Days to Matur	ity							

10/31/2024

TOTALS	
U.S. Government Agency Notes	\$ 5,655,194.44
U.S. Treasury Notes	\$ 923,078.70
Certificates of Deposit	\$ 6,389,417.66
Commercial Paper	\$ 12,761,917.38
Money Market Fund	\$ 11,814,674.74
	\$ 37,544,282.92



Lebanon City School District Interest Income for Month Ending October 31, 2024

Fund Name	Fund Number		Fund Balance	% of Total Fund Balance		Interest to be Allocated	In	terest to Post
General Fund	001	\$	29,037,371.15	66.81%	\$	129,029.53	\$	86,202.34
Bond Retirement Fund	002	\$	10,220,367.05	23.51%	\$	129,029.53	\$	30,340.89
Lebanon Athletics Facilities PI	003-9008	\$	156,534.74	0.36%	\$	129,029.53	\$	464.70
Capital Projects Fund	003-9099	\$	1,937,801.95	4.46%	\$	129,029.53	\$	5,752.69
Construction Fund	004-9000	\$	46,618.67	0.11%	\$	129,029.53	\$	138.40
Food Service Fund	006	\$	571,371.98	1.31%	\$	129,029.53	\$	1,696.21
Classroom Facilities Maint. Fund	034-0000	\$	744,895.45	1.71%	\$	129,029.53	\$	2,211.35
St. Francis Fund	401-90xx	\$	66,800.42	0.15%	\$	129,029.53	\$	198.31
LUMK Fund	401-91xx	\$	8,179.90	0.02%	\$	129,029.53	\$	24.28
Lebanon Christian Fund	401-92xx	\$	60,649.38	0.14%	\$	129,029.53	\$	180.05
Classroom Facilities LFI Share	004-9003	\$	324,393.01	0.75%	\$	129,029.53	\$	963.02
Classroom Facilities Fund State Share	010-9900	\$	-	0.00%	\$	129,029.53	\$	-
Classroom Facilities Fund Local Share	010-9901	\$	288,777.99	0.66%	\$	129,029.53	\$	857.29
		\$	43,463,761.69	100.00%			\$	129,029.53
Expendable Trust Accounts	007-9003	\$	8 517 20	4.77%	¢	722.07	¢	35.02
Administration Scholarship			8,517.30		\$ ¢	733.97	\$ ¢	
Dennis Jeffery Scholarship	007-9006	\$ ¢	123.99	0.07%	\$	733.97	\$	0.51
Audrey Aileen Kite Scholarship	007-9007	\$ ¢	140,254.53 615.49	78.57%	\$ \$	733.97	\$ ¢	576.65 2.53
Jarod Bennett Scholarship	007-9009 007-9013	\$ ¢	8,517.30	0.34% 4.77%	Դ Տ	733.97 733.97	\$ \$	2.55 35.02
Donald L. Palmer Scholarship	007-9013	\$ \$	8,317.30 555.77		Դ Տ		ֆ \$	2.29
Diversity/Achievement Scholarship	007-9017	ֆ \$		0.31%	Դ Տ	733.97 733.97	ֆ \$	2.29 50.05
Gloria Taylor Memorial Scholarship	007-9019	ֆ \$	12,173.75 245.37	6.82% 0.14%	Դ Տ	733.97	ֆ \$	1.01
Molly McCool Scholarship Rosalee Satchell/Domino's Pizza Scholar	007-9100	Դ \$	245.57 7,512.67	4.21%	ծ \$	733.97	ծ \$	30.89
		\$	178,516.17	100.00%			\$	733.97
Non-Expendable Trust Accounts								0.00
Louisa Wright Scholarship	008-0000	\$	16,006.03	12.18%	\$	561.80	\$	68.45
Michael Rourke Scholarship	008-9001	\$	3,691.95	2.81%	\$	561.80	\$	15.79
Friends of Academics Scholarship	008-9002	\$	105,254.24	80.12%	\$	561.80	\$	450.09
Ron Lefeber Scholarship	008-9004	\$	6,424.76	4.89%	\$	561.80	\$	27.47
		\$	131,376.98	100.00%			\$	561.80
								0.00

Grand Total Interest \$ 130,325.30